

STAINLESS STEEL

DISHTABLESCLEAN STRAIGHT

NEW Tile Edge Design





 Item #: _____ Qty #: _____

 Model #: _____

 Project #: _____

Spec-Line: 14 ga. 304 Series Stainless Steel Top.

16 ga. 304 Stainless Steel Legs Stainless Steel Legs with Welded Cross Bracing & Stainless Steel Bullet Feet.

UPGRADED! 16 ga. 304 Series Stainless Steel Top.

Standard: 16 ga. 304 Stainless Steel Legs Stainless Steel Legs

with Welded Cross Bracing & Stainless Steel Bullet Feet.

Super Saver: 16 ga. 304 Series Stainless Steel Top.

Galvanized Legs with Plastic Bullet Feet.

FEATURES:

Tile edge for ease of installation.

Dishtable system consists of SOIL and CLEAN sections. Table is furnished with 10-1/2" splash with a 2" return.

CONSTRUCTION:

All TIG welded.

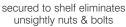
14 Gauge 304

Welded areas blended to match adjacent surfaces and to a satin finish. Stainless Steel Gussets welded to a stainless steel support channel.

ACCESSORIES	Model #	Qty
Faucet		
Wall Shelf		
Undershelf		

16 Gauge 304

Optional Stainless Steel UNDERSHELF Die Cast LEG CLAMP





10-1/2" EXTRA LARGE Bold Looking Backsplash with 2" return and tile edge



Nominal sizing on all dishtables for ease of installation.

		16 Ga. Stainless Steel Legs	Stainless Steel Legs	Galvanized Legs	
Nominal Size	"L"	SPEC-LINE	STANDARD	SUPER SAVER	Approx. Wt.
2 Ft.	23"	DTC-S30-24L or R	DTC-S70-24L or R	DTC-S60-24L or R	35 lbs.
3 Ft.	35"	DTC-S30-36L or R	DTC-S70-36L or R	DTC-S60-36L or R	45 lbs.
4 Ft.	47"	DTC-S30-48L or R	DTC-S70-48L or R	DTC-S60-48L or R	60 lbs.
5 Ft.	59"	DTC-S30-60L or R	DTC-S70-60L or R	DTC-S60-60L or R	70 lbs.
6 Ft.	71"	DTC-S30-72L or R	DTC-S70-72L or R	DTC-S60-72L or R	85 lbs.
7 Ft.	83"	DTC-S30-84L or R	DTC-S70-84L or R	DTC-S60-84L or R	100 lbs.
8 Ft.	95"	DTC-S30-96L or R	DTC-S70-96L or R	DTC-S60-96L or R	110 lbs.
9 FT.	107"	DTC-S30-108L or R	DTC-S70-108L or R	DTC-S60-108L or R	225 lbs.
10 Ft.	119"	DTC-S30-120L or R	DTC-S70-120L or R	DTC-S60-120L or R	250 lbs.
12 Ft.	143"	DTC-S30-144L or R	DTC-S70-144L or R	DTC-S60-144L or R	260 lbs.



Customer Service Available To Assist You 1-800-645-3166 8:30 am - 7:00 pm E.S.T.

For Orders & Customer Service:
Email: customer@advancetabco.com or cax: 631-242-6900

For Smart Fabrication™ Quotes:

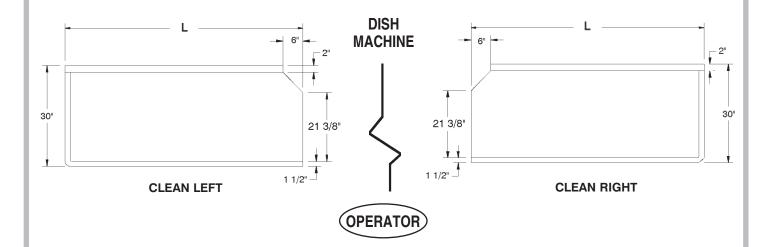
Email: smartfab@advancetabco.com or Fax: 631-586-2933

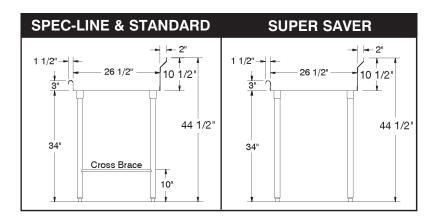
16 Gauge 304

TOL ± .500" ALL DIMENSIONS ARE TYPICAL

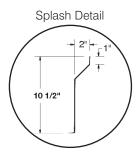
SEE <u>DISH MACHINE COMPATIBILITY CHART</u> TO ENSURE PROPER FIT

Dish Machine Compatibility Chart can be found on our website at www.advancetabco.com under "Product Support"





CUSTOMIZE YOUR OWN SYSTEM by Ordering Optional Accessories from our PRODUCT & PRICE GUIDE



Description	SPEC-LINE	STANDARD	SUPER SAVER	
Material	14 Ga. 304 Series	16 Ga. 304 Series	16 Ga. 304 Series	
1 5/8" Dia. Legs	Stainless Steel	Stainless Steel	Galvanized	
Gussets	Stainless Steel	Stainless Steel	Stainless Steel	
Bullet Feet (1" adj.)	Stainless Steel	Stainless Steel	Plastic	
Cross Bracing	Welded	Welded	Optional	

