

STAINLESS STEEL

DISHTABLES **CORNER SOIL**

NEW	Tile Edge Design	NSF.
	•	

10-1/2" EXTRA LARGE



Bold Looking Backsplash with 2" return and tile edge

ACCESSORIES	Model #	Qty
Faucet		
Wall Shelf		
Undershelf		

Item #: _____ Qty #: ____ Model #: __ Project #: _

14 ga. 304 Series Stainless Steel Top. **Spec-Line:**

> 16 ga. 304 Stainless Steel Legs Stainless Steel Legs with Welded Cross Bracing & Stainless Steel Bullet Feet.

UPGRADED! 16 ga. 304 Series Stainless Steel Top.

Standard: 16 ga. 304 Stainless Steel Legs Stainless Steel Legs

with Welded Cross Bracing & Stainless Steel Bullet Feet.

Super Saver: 16 ga. 304 Series Stainless Steel Top.

Galvanized Legs with Plastic Bullet Feet.

FEATURES:

Tile edge for ease of installation.

STANDARD & SUPERSAVER SOIL section features 5" deep sink bowl.

SPEC-LINE SOIL section features 8" deep sink bowl.

Dishtable system consists of SOIL and CLEAN sections. Table is furnished with 10-1/2" splash with a 2" return.

CONSTRUCTION:

All TIG welded.

14 Gauge 304

Welded areas blended to match adjacent surfaces and to a satin finish. Stainless Steel Gussets welded to a stainless steel support channel.

MECHANICAL:

Faucet holes in SPLASH punched on 8" centers, faucet not included. Waste drain is 1 1/2" IPS basket type and is included.

Nominal sizing on all dishtables for ease of installation.

		16 Ga. Stainless Steel Legs	Stainless Steel Legs	Galvanized Legs	
Nominal Size	"L"	SPEC-LINE	STANDARD	SUPER SAVER	Approx. Wt.
4 Ft.	47"	DTS-K30-48L or R	DTS-K70-48L or R	DTS-K60-48L or R	165 lbs.
5 Ft.	59"	DTS-K30-60L or R	DTS-K70-60L or R	DTS-K60-60L or R	190 lbs.
6 Ft.	71"	DTS-K30-72L or R	DTS-K70-72L or R	DTS-K60-72L or R	215 lbs.
7 Ft.	83"	DTS-K30-84L or R	DTS-K70-84L or R	DTS-K60-84L or R	225 lbs.
8 Ft.	95"	DTS-K30-96L or R	DTS-K70-96L or R	DTS-K60-96L or R	240 lbs.
9 Ft.	107"	DTS-K30-108L or R	DTS-K70-108L or R	DTS-K60-108L or R	355 lbs.
10 Ft.	119"	DTS-K30-120L or R	DTS-K70-120L or R	DTS-K60-120L or R	380 lbs.
12 Ft.	143"	DTS-K30-144L or R	DTS-K70-144L or R	DTS-K60-144L or R	390 lbs.

16 Gauge 304



Customer Service Available To Assist You 1-800-645-3166 8:30 am - 7:00 pm E.S.T.

For Orders & Customer Service:

Email: customer@advancetabco.com or Fax: 631-242-6900

For Smart Fabrication™ Quotes:

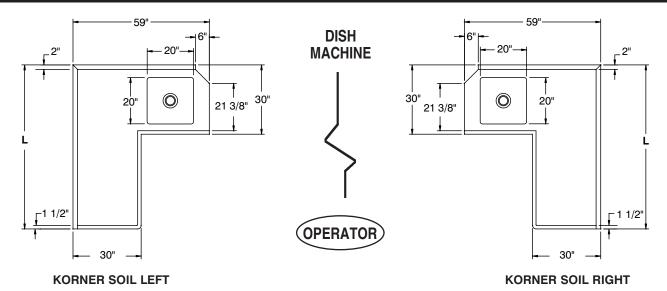
16 Gauge 304

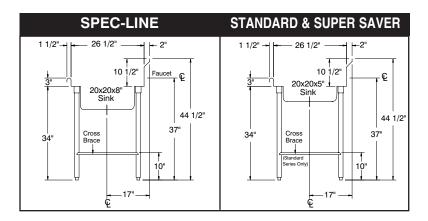
Email: smartfab@advancetabco.com or Fax: 631-586-2933

TOL ± .500" ALL DIMENSIONS ARE TYPICAL

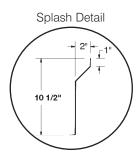
SEE <u>DISH MACHINE COMPATIBILITY CHART</u> TO ENSURE PROPER FIT

Dish Machine Compatibility Chart can be found on our website at www.advancetabco.com under "Product Support"





CUSTOMIZE YOUR OWN SYSTEM by Ordering Optional Accessories from our PRODUCT & PRICE GUIDE



Description	SPEC-LINE	STANDARD	SUPER SAVER
Material	14 Ga. 304 Series	16 Ga. 304 Series	16 Ga. 304 Series
1 5/8" Dia. Legs	Stainless Steel	Stainless Steel	Galvanized
Gussets	Stainless Steel	Stainless Steel	Stainless Steel
Bullet Feet (1" adj.)	Stainless Steel	Stainless Steel	Plastic
Cross Bracing	Welded	Welded	Optional
Prerinse Bowl Depth	8"	5"	5"
Prerinse Basket	Included	Optional	Optional

