

CHEF BASE (TWO DRAWER) SIDE MOUNTED CONDENSING UNIT

Project Name:	
Project Location:	
Model #:	Quantity:
Available Warehouse:	

ECB Series Model: ECB36D2





Refrigeration System

- Side mounted, self-contained and fully detachable Blizzard R290 condensing unit uses environmentally friendly, EPA-compliant R290 refrigerant with zero (0) Ozone Depletion Potential (ODP) and three (3) Global Warming Potential (GWP). Blizzard R290 is easily replaceable and requires no on-site brazing.
- Electronically commutated (ECM) fan motors achieve rapid cooling with less energy consumption.
- Full-length air duct system ensures optimal circulation of cold air.
- · Time-initiated and temperature-terminated auto defrost cycle for seamless operation.
- · Large capacity, corrosion-resistant condenser and evaporator coils.
- Self-maintaining, energy-efficient condensate drain pan requires no external drains or electric heaters.

 High performance, auto-reverse condenser fan motor supports compressor ventilation and condenser coil cleaning. Refer to owner's manual for full maintenance instructions.
- Pressure relief devices allow smooth access to cabinet interior when re-opening drawers.
- · Pre-wired and ready to plug, 115V/60Hz/1Ph, NEMA 5-15P.

Cabinet Construction

- Heavy duty stainless steel interior / exterior with rounded corners for a hazard-free workspace.
- Open spaced interior with no walls between compartments.
- Galvanized steel bottom and rear.
- · 2.5" thick high density polyurethane insulation.
- · 16-gauge stainless steel worktop is built with unique air chamber and vents that channel heat produced by mounted cooking equipment away from the unit. Additional layer of high grade insulation material withstands extreme heat. These features prevent the worktop from heat-induced warping, keep the cabinet cold and reduce overall energy costs.
- · Thick gauge stainless steel corner guards keep mounted cooking equipment from sliding off the worktop.
- Heavy duty stainless steel grips provide secure maneuverability for the unit.
- · 12-gauge metal caster brackets support additional weight of mounted cooking equipment.
- · Four 5" swivel casters with locks on front set. Two or three front leg stabilizers depending on model.

Recommended Operating Conditions

· A minimum clearance of 6" is required between the cooking equipment's heating element and the Chef Base worktop.

Drawers

- · Heavy duty stainless steel interior / exterior.
- 2.5" thick high density polyurethane insulation.
- · Thick gauge, stainless steel drawer frames with low-friction ball bearings.
- Snap-in, heat resistant, magnetic drawer gaskets make cleaning and replacement an easy process.
- · High strength, recessed drawer handles.
- NSF certified polycarbonate 4" deep pans (refer to the website for pan configurations).

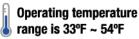
Temperature Control

- Multi-function digital controller with easy to read LED display.

 Factory preset temperature, 35°F. Temperature setting range from 33°F to 54°F.
- · Audible overheat protection alarm for compressor and condenser coil.

Options

- · 3" swivel casters with locks.
- · 3.5" 6" height-adjustable and interchangeable legs.

























Please visit our website for updated Energy Efficiency information

Ref/	Drawers	Drawers # of Pans Retriderant HP	# of Pans Refrigerant	Refrigerant	НР	Power	Amps	Crated	Ext	erior Dimensi	ons
Frz/Dual	Diawois		V-Hz-Ph	Ашра	Weight	L	D	H*			
REF	2	717	1x2, 1/6x6	R-290	1/4+	115-60-1	3.5	252 lbs (114kg)	36.375" (924mm)	32.125" (816mm)	20" (508mm)



CHEF BASE (TWO DRAWER)SIDE MOUNTED CONDENSING UNIT

ECB Series Model: ECB36D2

DIMENSIONAL DATA

	L	36.375" (924mm)
External Dimensions	D	32.125" (816mm)
	H*	20" (508mm)
Crated Weight		252 lbs. (114kg)
Doors/Drawers/Lids		2
Max Weight Support (LBS)		717

STORAGE DATA

Net Capacity Cu. Ft. ►	
Shelves	-
Barrels	-
20 oz. Bottles	-
12 oz. Bottles	-
12 oz. Cans	-
8" Mugs	-
# of Pans (Top)	-
# of Pans (Drawer)	1x2, 1/6x6
Dividers	-
Trays	-

ELECTRICAL DATA

Voltage	115-60-1
Full Load Amperage	3.5A
Feed Wires with Ground	3
Cord Length	9ft
NEMA Plug Type	(i) NEMA 5-15P

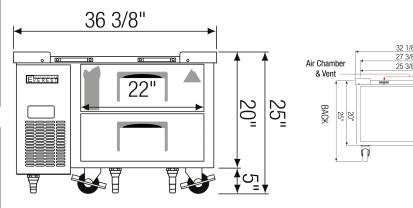
REFRIGERATION DATA

Compressor Mounting	Side
Refrigerant	R-290
Compressor HP	1/4+
BTU/HR [†]	1926

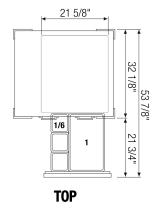
KEY

	Elevation	Right	Plan	3D	Back
KCL					

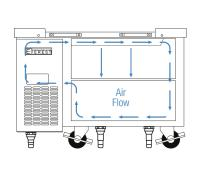
PLAN VIEW



FRONT



SIDE



AIRFLOW

ACCESSORIES & OPTIONS

Part Number	Description
AJL03-00	Interchangeable Leg for Caster
CASA3-01	3" Overall Height Caster Assembly - (2) Front (2) Rear