

GLASS DOOR MERCHANDISER REFRIGERATOR SINGLE SWING DOOR

Project Name:	
Project Location:	
Model #:	Quantity:
Available Warehouse:	

EM Series

Model: EMGR24B







Operating temperature range is 33°F ~ 54°F





















Please visit our website for updated Energy Efficiency information

Ref/	Doors	Capa	city	Shelves	Shelves Refrigerant	HP	Power V-Hz-Ph	Amps	Crated Weight	Exterior Dimensions		
Frz/Dual	50010	Cu. Ft.	20 oz. Bottles	CHOIVES	noives nongerant					L	D	H*
REF	1	25	165	4	R-290	1/3	115-60-1	2.5	334 lbs (151kg)	28.375" (721mm)	32" (813mm)	80.125" (2035mm)

Refrigeration System

- · Bottom mounted, self-contained and fully detachable Blizzard R290 condensing unit uses environmentally friendly, EPA-compliant R290 refrigerant with zero (0) Ozone Depletion Potential (ODP) and three (3) Global Warming Potential (GWP). Blizzard R290 is easily replaceable and requires no on-site brazing.
- Electronically commutated (ECM) fan motors achieve rapid cooling with less energy consumption.
- Full-length air duct system ensures optimal distribution of cold air.
- · Time-initiated and temperature-terminated auto defrost cycle for seamless operation.
- · Large capacity, corrosion-resistant condenser and evaporator coils.
- Self-maintaining, energy-efficient condensate drain pan requires no external drains or electric heaters.
 High performance, auto-reverse condenser fan motor supports compressor ventilation and condenser coil cleaning. Refer to owner's manual for full maintenance instructions.
 Pre-wired and ready to plug, 115V/60Hz/1Ph, NEMA 5-15P.

Cabinet Construction

- \cdot Heavy duty black coated steel exterior and white coated steel interior.
- Open spaced interior with no walls between compartments.
 Stainless steel floor interior has rounded corners and detachable drain plug for ease of cleaning.
- · 2.5" thick high density polyurethane insulation.
- Four height adjustable screw legs.

Lighting

· Shielded LED bar lighting with on/off switch provides bright, high color illumination at lower heat output.

Doors

- · Low emissivity double glass panes reflect UV rays for efficient cooling.
- · Black PVC door frames.
- · Self-closing with adjustable torsion system for a positive seal.
- · Snap-in magnetic door gasket make cleaning and replacement an easy process.
- High strength, die-cast door handles.
- Field reversible.

Shelving

- \cdot Epoxy coated, steel wire shelves with airflow guard (see table for quantity).
- · Height adjustable stainless steel clips.

Temperature Control

- · Multi-function digital controller with easy to read LED display.
- · Factory preset temperature, 35°F. Temperature setting range from 33°F to 54°F.
- Audible overheat protection alarm for compressor and condenser coil.

Options

- · Additional shelving.
- · Wine rack (applies to model EMGR24 and EMGR24B).
- · 5" or 3" swivel casters with locks on front set.
- · 3.5" 6" height-adjustable and interchangeable legs.

(†)Based on evaporating temperature of 23°F (-5°C) & condensing temperature of 131°F (55°C). (►) Product capacity is calculated based on standard industry figures. (*) Reference plan view for clarification on caster/unit height. If dimensions and capacity are critical, please contact Everest Refrigeration. Blizzard R290 replacement is at the sole discretion of Everest Refrigeration. Specifications subject to change without notice.



GLASS DOOR MERCHANDISER REFRIGERATORSINGLE SWING DOOR

EM Series Model: EMGR24B

DIMENSIONAL DATA

	L	28.375" (721mm)
External Dimensions	D	32" (813mm)
	H*	80.125" (2035mm)
Crated Weight		334 lbs. (151kg)
Doors/Drawers/Lids		1
Max Weight Support (LBS)		-

STORAGE DATA

• · • · · · · · · · · · · · · · · · · ·	
Net Capacity Cu. Ft. ►	25
Shelves	4
Barrels	-
20 oz. Bottles	165
12 oz. Bottles	-
12 oz. Cans	-
8" Mugs	-
# of Pans (Top)	-
# of Pans (Drawer)	-
Dividers	-
Trays	-

ELECTRICAL DATA

Voltage	115-60-1
Full Load Amperage	2.5A
Feed Wires with Ground	3
Cord Length	9ft
NEMA Plug Type	(i) NEMA 5-15P

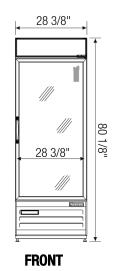
REFRIGERATION DATA

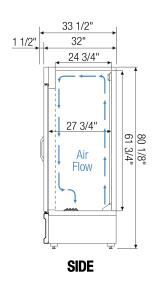
Compressor Mounting	Bottom
Refrigerant	R-290
Compressor HP	1/3
BTU/HR †	N/A

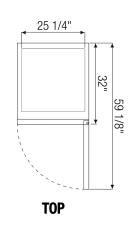
KEY



PLAN VIEW







ACCESSORIES & OPTIONS

Part Number	Description
Additional Shelving	Contact Everest Refrigeration for more information.
AJL03-00	Interchangeable Leg for Caster
CASA3-01	3" Overall Height Caster Assembly - (2) Front (2) Rear
CASA5-01	5" Overall Height Caster Assembly - (2) Front (2) Rear
Left Hinged Door	Contact Everest Refrigeration for more information.
Wine Rack	Contact Everest Refrigeration for more information.