

# CHROMATOGRAPHY REFRIGERATOR **SWING DOORS**

Project Name:	
Project Location:	
Model #:	Quantity:
Available Warehouse:	

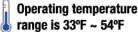
### **EM Series**

## **Model: EMGR24C**































Ref/	Doors	ors Soletves Berngerant of	Power	Amps	Crated	Exterior Dimensions					
Frz/Dual	D0013		Oncives	Homigorant	""	V-Hz-Ph	Allips	Weight	L	D	H*
REF	1	25	4	R-290	1/3	115-60-1	2.5	334 lbs (151kg)	28.375" (721mm)	32" (813mm)	80.125" (2035mm)

#### Refrigeration System

- · Bottom mounted, self-contained and fully detachable Blizzard R290 condensing unit uses environmentally friendly, EPA-compliant R290 refrigerant with zero (0) Ozone Depletion Potential (ODP) and three (3) Global Warming Potential (GWP). Blizzard R290 is easily replaceable and requires no on-site brazing.
- Electronically commutated (ECM) fan motors achieve rapid cooling with less energy consumption.
- Full-length air duct system ensures optimal distribution of cold air.
- · Time-initiated and temperature-terminated auto defrost cycle for seamless operation.
- · Large capacity, corrosion-resistant condenser and evaporator coils.
- Self-maintaining, energy-efficient condensate drain pan requires no external drains or electric heaters.
  High performance, auto-reverse condenser fan motor supports compressor ventilation and condenser coil cleaning. Refer to owner's manual for full maintenance instructions.
  Pre-wired and ready to plug, 115V/60Hz/1Ph, NEMA 5-15P.

#### **Cabinet Construction**

- · Heavy duty white coated steel interior / exterior.
- Open spaced interior with no walls between compartments.
  Stainless steel floor interior has rounded corners and detachable drain plug for ease of cleaning.
- · 2.5" thick high density polyurethane insulation.
- Four height adjustable screw legs.

#### Lighting

· Shielded LED bar lighting with on/off switch provides bright, high color illumination at lower heat output.

#### Doors

- · Low emissivity double glass panes reflect UV rays for efficient cooling.
- · Black PVC door frames.
- · Self-closing with adjustable torsion system for a positive seal.
- · Snap-in magnetic door gasket make cleaning and replacement an easy process.
- High strength, die-cast door handles.

#### Shelving

- · Four epoxy coated, steel wire shelves with airflow guard per section.
- Height adjustable stainless steel clips.

#### Chromatography Features

- · Two access ports (one on each side wall) for running lines or cords. Includes heavy duty covers with lockable
- · Duplex GFCI electrical outlet inside cabinet interior provides power for stirring devices and other equipment. Includes water proof cover.

#### **Temperature Control**

- · Multi-function digital controller with easy to read LED display.
- · Factory preset temperature, 35°F. Temperature setting range from 33°F to 54°F.
- Audible overheat protection alarm for compressor and condenser coil.

#### **Options**

- · Additional shelving.
- · 5" or 3" swivel casters with locks on front set. · 3.5" 6" height-adjustable and interchangeable legs.

(†)Based on evaporating temperature of 23°F (-5°C) & condensing temperature of 131°F (55°C). (►) Product capacity is calculated based on standard industry figures. (\*) Reference plan view for clarification on caster/unit height. If dimensions and capacity are critical, please contact Everest Refrigeration. Blizzard R290 replacement is at the sole discretion of Everest Refrigeration. Specifications subject to change without notice.



# **CHROMATOGRAPHY REFRIGERATOR** SWING DOORS

# EM Series Model: EMGR24C

#### **DIMENSIONAL DATA**

External Dimensions	L	28.375" (721mm)	
	D	32" (813mm)	
	H*	80.125" (2035mm)	
Crated Weight		334 lbs. (151kg)	
Doors/Drawers/Lids		1	
Max Weight Support (LBS)		-	

#### STORAGE DATA

Net Capacity Cu. Ft. ►	25
Shelves	4
Barrels	-
20 oz. Bottles	-
12 oz. Bottles	-
12 oz. Cans	-
8" Mugs	-
# of Pans (Top)	-
# of Pans (Drawer)	-
Dividers	-
Trays	-

#### **ELECTRICAL DATA**

Voltage	115-60-1
Full Load Amperage	2.5A
Feed Wires with Ground	3
Cord Length	9ft
NEMA Plug Type	(1) NEMA 5-15P

#### **REFRIGERATION DATA**

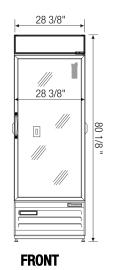
Compressor Mounting	Bottom
Refrigerant	R-290
Compressor HP	1/3
BTU/HR <sup>†</sup>	2311

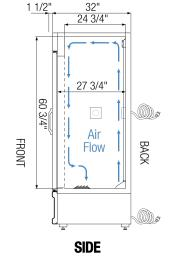
#### **KEY**

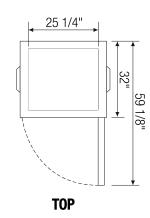
D   Door   R   L   Lid   REF   H   Half Door   FP   FUI Door   FRZ   SD   Solid Door   DUA   GD   Glass Door   DR	Refrigerator Refrigerator Freezer Freezer L REF/FRZ Combo Drawer
---	---



#### **PLAN VIEW**







#### **ACCESSORIES & OPTIONS**

Part Number	Description
<b>Additional Shelving</b>	Contact Everest Refrigeration for more information.
AJL03-00	Interchangeable Leg for Caster
CASA3-01	3" Overall Height Caster Assembly - (2) Front (2) Rear
CASA5-01	5" Overall Height Caster Assembly - (2) Front (2) Rear