

EVEREST

## SIDE MOUNT UNDERCOUNTER REFRIGERATOR SIDE MOUNTED CONDENSING UNIT

Project Name:

Project Location:

Model #:\_ \_\_ Quantity: \_\_\_\_

Available Warehouse:\_

#### **ET Series** Model: ETR2



#### Refrigeration System

- Side mounted, self-contained and fully detachable Blizzard R290 condensing unit uses environmentally friendly, EPA-compliant R290 refrigerant with zero (0) Ozone Depletion Potential (ODP) and three (3) Global Warming Potential (GWP). Blizzard R290 is easily replaceable and requires no on-site brazing.
- Electronically commutated (ECM) fan motors achieve rapid cooling with less energy consumption.
- Full-length air duct system ensures optimal circulation of cold air.
- Time-initiated and temperature-terminated auto defrost cycle for seamless operation.
- Large capacity, corrosion-resistant condenser and evaporator coils.
- Self-maintaining, energy-efficient condensate drain pan requires no external drains or electric heaters.
  High performance, auto-reverse condensare fan motor supports compressor ventilation and condenser coil cleaning. Refer to owner's manual for full maintenance instructions.
- Pressure relief devices allow smooth access to cabinet interior when reopening doors.
- · Pre-wired and ready to plug, 115V/60Hz/1Ph, NEMA 5-15P.

#### **Cabinet Construction**

- · Heavy duty stainless steel interior / exterior with rounded corners for a hazard-free workspace.
- Open spaced interior with no walls between compartments.
- · 16 gauge, high quality stainless steel worktop.
- Galvanized steel bottom and rear.
- · 2.5" thick high density polyurethane insulation.
- · Four 5" swivel casters with locks on front set.

#### Lighting

· Energy efficient silicone coated and shatter-proof LED lighting provides bright, high color illumination with low heat output.

#### Doors

- Heavy duty stainless steel interior / exterior.
- · 2.5" thick high density polyurethane insulation.
- · Frame heaters prevent exterior moisture build up.
- Self-closing with adjustable torsion system for a positive seal.
- Snap-in magnetic door gasket make cleaning and replacement an easy process.
- High strength, recessed door handles.
- Pre-installed door locks keep your items safe from theft.

#### Shelvina

- · Two epoxy coated, steel wire shelves per section.
- · Height adjustable stainless steel clips.

#### **Temperature Control**

- Multi-function digital controller with easy to read LED display.
- Factory preset temperature, 35°F. Temperature setting range from 33°F to 54°F.
- Audible overheat protection alarm for compressor and condenser coil.

#### Options

- · 4" high stainless steel backsplash for worktop application.
- Additional shelving.
- 3" swivel casters with locks.
- · NSF Certified Stainless Steel Double Overshelf.



CO	Auto Quotes	KCI	ED.	ED		NSF.
	AutoQuotes		WFATIONLIS	LISTED	150,9001	

Please visit our website for updated Energy Efficiency information

Ref/	Doors	Capacity	Shelves	Refrigerant	HP	Power	Amps	Crated Weight	Exterior Dimensions		
Frz/Dual	00013	Cu. Ft.	Glicives	nonigorant		V-Hz-Ph	Ашрэ		L	D	H*
REF	2	13	4	R-290	1/4+	115-60-1	3.5	256 lbs (116kg)	47.5" (1207mm)	31.5" (800mm)	29.25" (743mm)

(†) Based on evaporating temperature of 23°F (-5°C) & condensing temperature of 131°F (55°C). (►) Product capacity is calculated based on standard industry figures. (★) Reference plan view for clarification on caster/unit height. If dimensions and capacity are critical, please contact Everest Refrigeration. Blizzard R290 replacement is at the sole discretion of Everest Refrigeration. Specifications subject to change without notice.

3.5" - 6" height-adjustable and interchangeable legs.



# SIDE MOUNT UNDERCOUNTER REFRIGERATOR SIDE MOUNTED CONDENSING UNIT

**Model: ETR2** 

## **ET Series**

### **DIMENSIONAL DATA**

	L	47.5" (1207mm)			
External Dimensions	D	31.5" (800mm)			
	H*	29.25" (743mm)			
Crated Weight		256 lbs. (116kg)			
Doors/Drawers/Lids		2			
Max Weight Support (	LBS)	-			
STORAGE DATA					
Net Capacity Cu. Ft. 🏲		13			
Shelves		4			
Barrels		-			
20 oz. Bottles		-			
12 oz. Bottles		-			
12 oz. Cans		-			
8" Mugs		-			
# of Pans (Top)		-			
# of Pans (Drawer)		-			
Dividers		-			
Trays		-			
ELECTRICAL DATA					

115-60-1

🕩 NEMA 5-15P

3.5A

3

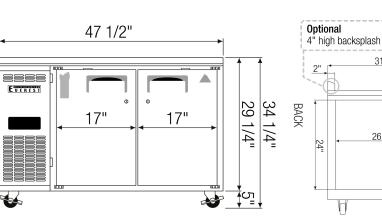
9ft

Side

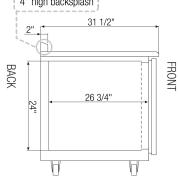
R-290

1/4+

1926

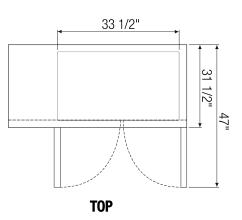


PLAN VIEW



SIDE





**ACCESSORIES & OPTIONS** 

Part Number	Description			
Additional Shelving	Contact Everest Refrigeration for more information.			
AJL03-00	Interchangeable Leg for Caster			
BKSPL02-00	4" High (47-1/2" Long) Backsplash			
CASA3-01	3" Overall Height Caster Assembly - (2) Front (2) Rear			
0\$02-00	Standard Double Overshelf 12" Depth x 48" Length			

### BTU/HR<sup>†</sup> KEY

Voltage

**Cord Length** 

Refrigerant

**Compressor HP** 

**NEMA Plug Type** 

**Full Load Amperage** 

Feed Wires with Ground

**REFRIGERATION DATA Compressor Mounting** 

D	Door	R	Refrigerator
L	Lid	REF	Refrigerator
H	Half Door	F	Freezer
FD	Full Door	FRZ	Freezer
SD	Solid Door	DUAL	REF/FRZ Combo
SD	Solid Door	DUAL	REF/FRZ Combo
GD	Glass Door	DR	Drawer

	Elevation	Right	Plan	3D	Back
KCL					

(†)Based on evaporating temperature of 23°F (-5°C) & condensing temperature of 131°F (55°C). (►) Product capacity is calculated based on standard industry figures. (★) Reference plan view for clarification on caster/unit height. If dimensions and capacity are critical, please contact Everest Refrigeration. Blizzard R290 replacement is at the sole discretion of Everest Refrigeration. Specifications subject to change without notice.

VER. 3/31/2021