

Strip Heater Solutions

Cafeterias • Buffets • Supermarkets & Delis Restaurants & Cafés • Clubs & Bars



GR5AL-24 in optional Gloss finish Gleaming Gold with standard matching end plates pg. 5



GRAL-48 pg. 7



GRAH-42D with optional 6" spacer and non-adjustable tubular stands pg. 9



GRAML-60D with optional non-adjustable tubular stands *pg. 15*



GRNH-48 with standard angle brackets and optional *Designer* color (sneeze guards as shown not available) pa. 19



GRAIHL-48 requires Remote Control Enclosure *pg. 21*



GR2AHL-84 with optional *Designer* color housing and sneeze guards pg. 25




UGA-24D in optional Gloss finish Radiant Red



UGAH-36D with standard 3" spacer pg. 30



Ordering Instructions



Glo-Ray® Curved Infrared Strip Heaters: (pages 4-5)

- 1. Choose a length
- 2. Standard or high watt
- 3. Lights or no lights
- 4. Voltage: 120, 208, 240
- 5. Choose control option for GR5A and GR5AH (GR5AL, GR5AHL have Remote Control Box included)



Glo-Ray® Infrared Metal-Sheathed Strip Heaters: (pages 6-16)

- 1. Choose a length
- 2. Single or dual warmer
- 3. Standard, high or max watt
- 4. Lights or no lights
- 5. Voltage: 120, 208, 220, 240 without lights; or 120, 220, 240, 120/208, 120/240 for units with lights
- 6. Choose control option, remote installation recommended (required on some models)*



Glo-Ray® Narrow Halogen Strip Heaters: (pages 17-18)

- 1. Choose a length
- 2. Voltage: 120
- 3. Includes Remote Control Enclosure



Glo-Ray® Narrow Infrared Strip Heaters: (pages 19-20)

- 1. Choose a length
- 2. Standard, high or max watt
- 3. Voltage: 120, 208, 240
- 4. Choose control option, remote installation is recommended*



Typical Conduit Connection

Glo-Ray® Strip Heaters come standard with right angle attached 3' conduit and 42" leads on back of unit (Narrow Strip Heaters have standard 6" leads, no conduit; GR2A models have exit posts only; GR5AL models have a 5' leadwire, which is 2' past the 3' conduit).

^{*} Multiple Strip Heaters may be connected to one RMB2 if the combined current draw of the warmers are less than the rating for the RMB2.



Ordering Instructions continued



Glo-Ray® Infra-Black® Strip Heaters: (pages 21-23)

- 1. Choose a length
- 2. Single or dual warmer
- 3. Lights or no lights
- 4. Voltage: 120, 208, 240 without lights; or 120/208, 120/240 for units with lights
- 5. Choose control option, remote installation is recommended*



Glo-Ray® Designer Infrared Strip Heaters: (pages 24-28)

- 1. Choose a length
- 2. Single or dual warmer
- 3. Standard or high watt
- 4. Lights or no lights
- 5. Voltage: 120, 208, 240 without lights; or 120/208, 120/240 for units with lights
- 6. Choose control option, remote installation is recommended*
- 7. Choose inset panel and corner cap color



Ultra-Glo® Ceramic Strip Heaters: (pages 29-31)

- 1. Choose a length
- 2. Single or dual warmer
- 3. Standard or high watt
- 4. Lights or no lights
- 5. Voltage: 120, 208, 240 without lights; or 120/208, 120/240 for units with lights
- 6. Choose control option, remote installation is recommended*



Typical Conduit Connection

Glo-Ray® Strip Heaters come standard with right angle attached 3' conduit and 42" leads on back of unit (Narrow Strip Heaters have standard 6" leads, no conduit; GR2A models have exit posts only; GR5AL models have a 5' leadwire, which is 2' past the 3' conduit).

^{*} Multiple Strip Heaters may be connected to one RMB2 if the combined current draw of the warmers are less than the rating for the RMB2.

Glo-Ray[®] Curved Infrared Strip Heaters

This stylish patented design, based on our signature Glo-Ray® Strip Heaters, is the perfect solution for your front-of the-house applications. Superb for buffet and serving lines, the sleek curved design minimizes its size while accenting and warming the products below.

The entire holding surface is heated evenly with no "cold" spots thanks to Hatco's dependable infrared element technology.

- Narrow, curved design: 2"H x 6"D uses a very small footprint
- Lengths available from 18"-72" in 6" increments
- Patented housing design





- Pre-focused heat maintains safe-serving temperatures longer without continuing to cook the food
- Available in standard or high watt
- Angle brackets (Black only) for mounting are standard
- Hatco's wide array of colors help provide the right look for your venue



GLO-RAY® CURVED INFRARED STRIP HEATERS

| Model* | Width | Voltage Single Phase | Watts | Approximate Ship Weight |
|---------------|-------|--------------------------------|-------|----------------------------|
| Standard Watt | | | | |
| GR5A-18 | 18" | 120, 208, 240 | 250 | 16 lbs. |
| GR5A-24 | 24" | 120, 208, 240 | 350 | 17 lbs. |
| GR5A-30 | 30" | 120, 208, 240 | 450 | 19 lbs. |
| GR5A-36 | 36" | 120, 208, 240 | 575 | 21 lbs. |
| GR5A-42 | 42" | 120, 208, 240 | 675 | 22 lbs. |
| GR5A-48 | 48" | 120, 208, 240 | 800 | 24 lbs. |
| GR5A-54 | 54" | 120, 208, 240 | 925 | 26 lbs. |
| GR5A-60 | 60" | 120, 208, 240 | 1050 | 28 lbs. |
| GR5A-66 | 66" | 120, 208, 240 | 1160 | 32 lbs. |
| GR5A-72 | 72" | 120, 208, 240 | 1275 | 33 lbs. |
| High Watt | | | | |
| GR5AH-18 | 18" | 120, 208, 240 | 350 | 16 lbs. |
| GR5AH-24 | 24" | 120, 208, 240 | 500 | 17 lbs. |
| GR5AH-30 | 30" | 120, 208, 240 | 660 | 19 lbs. |
| GR5AH-36 | 36" | 120, 208, 240 | 800 | 21 lbs. |
| GR5AH-42 | 42" | 120, 208, 240 | 950 | 22 lbs. |
| GR5AH-48 | 48" | 120, 208, 240 | 1100 | 24 lbs. |
| GR5AH-54 | 54" | 120, 208, 240 | 1250 | 26 lbs. |
| GR5AH-60 | 60" | 120, 208, 240 | 1400 | 28 lbs. |
| GR5AH-66 | 66" | 120, 208, 240 | 1560 | 32 lbs. |
| GR5AH-72 | 72" | 120, 208, 240 | 1725 | 33 lbs. |

^{*} Does not include Remote Control Box (RMB), see pages 34 and 35.

All Curved Infrared Strip Heater Models Feature:

Leads: 3' conduit, 5' power leads.

Angle Brackets: Provides 1" clearance between Strip Heater and overshelf.

Dimensions: 18"-72"W x 6"D x 2"H.

RECOMMENDED MOUNTING HEIGHTS – PAGE 32

OPTIONS (available at time of purchase only)

| RED | Warm Red | BLACK | Black |
|----------------|---------------------|-----------------|-----------------------------------|
| GRAY | Gray Granite | WHITE | White Granite |
| BLUE | Navy Blue | GREEN | Hunter Green |
| COPPER | Antique Copper | | |
| Gloss Finishes | - Non-standard co | lors are no | n-returnable – |
| GGOLD | Gleaming Gold | RRED | Radiant Red |
| GGRAY | Glossy Gray | BBLUE | Brilliant Blue |
| BBLACK | Bold Black | | |
| IND. LGT | Indicator Light (Re | emote Contro | l only) |
| NO CONTROL | No Control include | d | |
| REM INF | Remote Infinite Sv | vitch in lieu o | of Toggle Switch (max. 12.2 Amps) |
| REM TOG | Remote Toggle Sv | vitch (max. 1: | 5 Amps) |
| RMB | Remote Box (avail | able in Desig | gner Color or Gloss Finish) – |
| | Non-standard cold | ors are non-r | eturnable – see pages 34 and |
| | 35 | | |

Non-Adjustable Tubular Stands – Available in Designer Colors or Gloss Finishes – Non-standard colors are non-returnable – Clear Anodized Standard –

| NTL5-10, -12 | Specify 10" or 12" clearance |
|--------------|---|
| NTL5-14, -16 | Specify 14" or 16" clearance |
| NTL5-PAINT | Designer Color or Gloss Finish for Non-Adjustable Tubular |
| | Stands – Non-standard colors are non-returnable – |

Power Wire Leads – Standard total Power Lead Length is 5' – Must specify total Lead Length required –

| GR5AL-LEAD6 | 6' total Power Lead Length |
|--------------|-----------------------------|
| GR5AL-LEAD7 | 7' total Power Lead Length |
| GR5AL-LEAD8 | 8' total Power Lead Length |
| GR5AL-LEAD9 | 9' total Power Lead Length |
| GR5AL-LEAD10 | 10' total Power Lead Length |
| | |

COLORS AND FINISHES - PAGE 36





Glo-Ray® Curved **Infrared Strip Heaters** with LED Lights

Hatco's Glo-Rav® Curved Infrared Strip Heaters with LED Lights feature a patented housing design that is low-profile, elliptical-shaped and stylish. The ideal solution for front-ofthe-house applications where heat and/or lights are needed.

It can operate with just the dual LED lights on for cold/room temperature applications; or the dual LED lights can be used simultaneously with the infrared emitter to provide the perfect balance of light and heat.

- Narrow, curved design: 2"H x 6"D uses a Remote box with electronic infinite very small footprint
- Lengths available from 18"-72" in 6" increments
- Patented housing design has energy efficient dual LED lights across the entire Strip Heater, which provide longer performance and energy savings (compared to standard incandescent bulbs - 3.5 to 15.2 watts based on length)
- LED lights are field replaceable
- 3050K LED light temperature provides more consistent warmth, improved light coverage and enhances food appearance

- control and power On/Off switch (controls lights and heat) included
- 100% linear infinite controls with adjustability from 0-100% allow for precise settings
- Pre-focused heat maintains safe-serving temperatures longer without continuing to cook the food
- Available in standard or high watt
- · Angle brackets (Black only) for mounting are standard



GR5AL-36 Top and bottom view with lights on. Shown in optional Gloss finish Radiant Red with standard matching end plates (standard angle brackets not shown)

GLO-RAY® CURVED INFRARED STRIP HEATERS WITH LED LIGHTS

| | | Voltage | | Approximate |
|---------------|-------|---------------|-------|-------------|
| Model | Width | Single Phase | Watts | Ship Weight |
| Standard Watt | | | | |
| GR5AL-18 | 18" | 120, 208, 240 | 254 | 16 lbs. |
| GR5AL-24 | 24" | 120, 208, 240 | 356 | 17 lbs. |
| GR5AL-30 | 30" | 120, 208, 240 | 458 | 19 lbs. |
| GR5AL-36 | 36" | 120, 208, 240 | 584 | 21 lbs. |
| GR5AL-42 | 42" | 120, 208, 240 | 686 | 22 lbs. |
| GR5AL-48 | 48" | 120, 208, 240 | 812 | 24 lbs. |
| GR5AL-54 | 54" | 120, 208, 240 | 939 | 26 lbs. |
| GR5AL-60 | 60" | 120, 208, 240 | 1066 | 28 lbs. |
| GR5AL-66 | 66" | 120, 208, 240 | 1177 | 32 lbs. |
| GR5AL-72 | 72" | 120, 208, 240 | 1294 | 33 lbs. |
| High Watt | | | | |
| GR5AHL-18 | 18" | 120, 208, 240 | 354 | 16 lbs. |
| GR5AHL-24 | 24" | 120, 208, 240 | 506 | 17 lbs. |
| GR5AHL-30 | 30" | 120, 208, 240 | 668 | 19 lbs. |
| GR5AHL-36 | 36" | 120, 208, 240 | 809 | 21 lbs. |
| GR5AHL-42 | 42" | 120, 208, 240 | 961 | 22 lbs. |
| GR5AHL-48 | 48" | 120, 208, 240 | 1112 | 24 lbs. |
| GR5AHL-54 | 54" | 120, 208, 240 | 1264 | 26 lbs. |
| GR5AHL-60 | 60" | 120, 208, 240 | 1416 | 28 lbs. |
| GR5AHL-66 | 66" | 120, 208, 240 | 1577 | 32 lbs. |
| GR5AHL-72 | 72" | 120, 208, 240 | 1744 | 33 lbs. |

All Curved Infrared Strip Heater Models with LED Lights Feature:

Switch Location: Remote box with an electronic infinite control and a power On/ Off switch (controls lights and heat) included.

Leads: 3' conduit, 5' power leads. Standard LED lead length is 11/2' longer than power lead length.

Angle Brackets: Provides 1" clearance between Strip Heater and overshelf.

Dimensions: 18"-72"W x 6"D x 2"H.

Control Box Dimensions: 101/8"W x 61/4"D x 43/4"H.

RECOMMENDED MOUNTING HEIGHTS - PAGE 32

ONE (1) YEAR ON-SITE PARTS AND LABOR WARRANTY, PLUS ONE (1) ADDITIONAL YEAR PARTS-ONLY WARRANTY ON ALL GLO-RAY® METAL-SHEATHED HEATING ELEMENTS.

OPTIONS (available at time of purchase only)

| 01 110110 (41) | anabio at anno oi p | | 37 | |
|----------------------------------|---------------------|----------------|------------------------------------|-------|
| Designer Colors | - Non-standard c | olors are no | on-returnable – Clear Anodize | ed |
| Standard – | | | | |
| RED | Warm Red | BLACK | Black | |
| GRAY | Gray Granite | WHITE | White Granite | |
| BLUE | Navy Blue | GREEN | Hunter Green | |
| COPPER | Antique Copper | | | |
| Gloss Finishes - | Non-standard col | lors are non | n-returnable – | |
| GGOLD | Gleaming Gold | RRED | Radiant Red | |
| GGRAY | Glossy Gray | BBLUE | Brilliant Blue | |
| BBLACK | Bold Black | | | |
| Non-Adjustable | Tubular Stands – A | Available in | Designer Colors or Gloss Fin | ishes |
| Non-standard | l colors are non-re | turnable – | Clear Anodized Standard – | |
| NTL5-10, -12 | Specify 1 | 0" or 12" cle | earance | |
| NTL5-14, -16 | Specify 1 | 4" or 16" cle | earance | |
| NTL5-PAINT | Designer | Color or Gloss | s Finish for Non-Adjustable Tubula | r |
| | Stands – | Non-standar | d colors are non-returnable – | |

Power Wire Leads - Standard total Power Lead Length is 5' (standard LED Lead Length on GR5AL, GR5AHL models is 11/2' longer than Power Lead Length)

| - Must specify total Lead Length required - | | | | | |
|---|-----------------------------|--|--|--|--|
| GR5AL-LEAD6 | 6' total Power Lead Length | | | | |
| GR5AL-LEAD7 | 7' total Power Lead Length | | | | |
| GR5AL-LEAD8 | 8' total Power Lead Length | | | | |
| GR5AL-LEAD9 | 9' total Power Lead Length | | | | |
| GR5AL-LEAD10 | 10' total Power Lead Length | | | | |

COLORS AND FINISHES – PAGE 36




Glo-Ray[®] Infrared Strip Heaters

Safely hold the temperature of your product without drying out or further cooking food with Hatco's Glo-Ray® Infrared Strip Heaters. The end result is hot, fresh food that's ready-to-serve. The continuous aluminum housing and heavy-duty mountings ensure the durability and quality of Hatco products. Heavy-duty stainless steel housings are available.

Toggle Switch: Max. 15 Amps Infinite Switch: Max. 12.2 Amps

- Ensures maximum flavor, safety and holding time
- Even heat distribution no "cold spots"
- Sturdy extruded aluminum housings that do not sag, from 18" to 144" in 12" increments
- Reflector does not blacken, maintaining a consistent heat pattern
- Heavy-duty insulation minimizes heat loss
- Optional sneeze guards (excludes stainless steel models)
- Available in stainless steel housing, from 18" to 96"
- Available with lights (shatter-resistant incandescent lights or optional halogen lights – excludes stainless steel models)

- Pre-focused heat pattern bathes entire holding surface
- Additional reflector styles and lower wattage elements available; consult factory for more information



ALUMINUM STRIP HEATERS WITH CONDUIT

| | | Voltage | | |
|----------------------|-------|---------------|-------|-------------|
| Model* | Width | Single Phase | Watts | Ship Weight |
| Standard Watt | | | | |
| GRA-18 | 18" | 120, 208, 240 | 250 | 7 lbs. |
| GRA-24 | 24" | 120, 208, 240 | 350 | 7 lbs. |
| GRA-30 | 30" | 120, 208, 240 | 450 | 8 lbs. |
| GRA-36 | 36" | 120, 208, 240 | 575 | 9 lbs. |
| GRA-42 | 42" | 120, 208, 240 | 675 | 11 lbs. |
| GRA-48 | 48" | 120, 208, 240 | 800 | 11 lbs. |
| GRA-54 | 54" | 120, 208, 240 | 925 | 13 lbs. |
| GRA-60 | 60" | 120, 208, 240 | 1050 | 14 lbs. |
| GRA-66 | 66" | 120, 208, 240 | 1160 | 16 lbs. |
| GRA-72 | 72" | 120, 208, 240 | 1275 | 17 lbs. |
| GRA-84▼ | 84" | 120, 208, 240 | 1500 | 21 lbs. |
| GRA-96* | 96" | 120, 208, 240 | 1725 | 23 lbs. |
| GRA-108 | 108" | 120, 208, 240 | 1850 | 24 lbs. |
| GRA-120 | 120" | 120, 208, 240 | 2100 | 26 lbs. |
| GRA-132 | 132" | 120, 208, 240 | 2320 | 30 lbs. |
| GRA-144 | 144" | 120, 208, 240 | 2550 | 33 lbs. |
| High Watt | | | | |
| GRAH-18 | 18" | 120, 208, 240 | 350 | 7 lbs. |
| GRAH-24 | 24" | 120, 208, 240 | 500 | 8 lbs. |
| GRAH-30 | 30" | 120, 208, 240 | 660 | 8 lbs. |
| GRAH-36 | 36" | 120, 208, 240 | 800 | 11 lbs. |
| GRAH-42 | 42" | 120, 208, 240 | 950 | 12 lbs. |
| GRAH-48 | 48" | 120, 208, 240 | 1100 | 13 lbs. |
| GRAH-54 | 54" | 120, 208, 240 | 1250 | 14 lbs. |
| GRAH-60 | 60" | 120, 208, 240 | 1400 | 16 lbs. |
| GRAH-66♥ | 66" | 120, 208, 240 | 1560 | 17 lbs. |
| GRAH-72▼ | 72" | 120, 208, 240 | 1725 | 18 lbs. |
| GRAH-84 [▲] | 84" | 120, 208, 240 | 2050 | 19 lbs. |
| GRAH-96 [▲] | 96" | 120, 208, 240 | 2400 | 21 lbs. |
| GRAH-108 | 108" | 120, 208, 240 | 2500 | 23 lbs. |
| GRAH-120 | 120" | 120, 208, 240 | 2800 | 26 lbs. |
| GRAH-132 | 132" | 120, 208, 240 | 3120 | 31 lbs. |
| GRAH-144 | 144" | 120, 208, 240 | 3450 | 48 lbs. |

- * Does not include Remote Control Box (RMB), see pages 34 and 35.
- When using an infinite control with 120V model, additional switch(es) and tandem (end-to-end) elements are required; cord not available.
- ▲ 120V models require additional switches and tandem (end-to-end) elements.

All Aluminum Strip Heater Models Feature:

Toggle Switch (max. 15 Amps) Location: Chef's left side (unless otherwise specified).

Leads: 3' conduit with leads – server's right. NEMA 5-15P cord available on 120V models 72" or less with C-leg, T-leg stand or chain-hook mount.

GRAH-66 and GRAH-72 require NEMA 5-20P cord for Canada.

Dimensions: 18"-144"W x 6"D x 2½"H.

OPTIONS AND ACCESSORIES – PAGES 7-8
RECOMMENDED MOUNTING HEIGHTS – PAGE 32

STAINLESS STEEL STRIP HEATERS

| | | Voltage | | |
|----------------------|-------|---------------|-------|-------------|
| Model* | Width | Single Phase | Watts | Ship Weight |
| Standard Watt | | | | |
| GR-18 | 18" | 120, 208, 240 | 250 | 7 lbs. |
| GR-24 | 24" | 120, 208, 240 | 350 | 7 lbs. |
| GR-36 | 36" | 120, 208, 240 | 575 | 10 lbs. |
| GR-48 | 48" | 120, 208, 240 | 800 | 12 lbs. |
| GR-60 | 60" | 120, 208, 240 | 1050 | 15 lbs. |
| GR-72 | 72" | 120, 208, 240 | 1275 | 19 lbs. |
| GR-96* | 96" | 120, 208, 240 | 1725 | 24 lbs. |
| High Watt | | | | |
| GRH-18 | 18" | 120, 208, 240 | 350 | 7 lbs. |
| GRH-24 | 24" | 120, 208, 240 | 500 | 7 lbs. |
| GRH-36 | 36" | 120, 208, 240 | 800 | 10 lbs. |
| GRH-48 | 48" | 120, 208, 240 | 1100 | 12 lbs. |
| GRH-60 | 60" | 120, 208, 240 | 1400 | 15 lbs. |
| GRH-72* | 72" | 120, 208, 240 | 1725 | 19 lbs. |
| GRH-96 | 96" | 208, 240 | 2400 | 24 lbs. |

- * Does not include Remote Control Box (RMB), see pages 34 and 35.
- Infinite not available in 120V.

All Stainless Steel Strip Heater Models Feature:

Toggle Switch (max. 15 Amps) Location: Chef's left side.

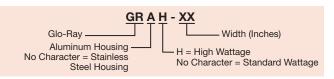
Leads: 3' conduit with leads – server's right. NEMA 5-15P cord available on 120V models 72" or less with C-leg, T-leg stand or chain-hook mount. GRH-72 requires NEMA 5-20P cord for Canada.

Dimensions: 18"-96"W x 6"D x 23/4"H.

Contact factory for stainless marine applications.

ONE (1) YEAR ON-SITE PARTS AND LABOR WARRANTY, PLUS ONE (1) ADDITIONAL YEAR PARTS-ONLY WARRANTY ON ALL GLO-RAY® METAL-SHEATHED HEATING ELEMENTS.

STAINLESS STEEL MODELS ARE NOT AVAILABLE WITH LIGHTS, SNEEZE GUARDS OR AS DUAL OR TANDEM UNITS.

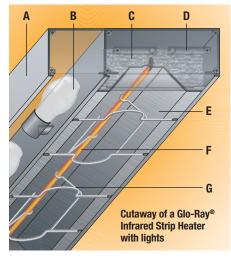




Glo-Ray[®] Infrared Strip Heaters with Lights



GRAHL-36 with optional sneeze guards and adjustable tubular stands



- A Stainless steel or sturdy aluminum housings that do not sag, from 18" up to 12' in 6" increments. Stainless steel units available as single units without lights, up to 96" in width
- **B** Shatter-resistant incandescent lights (standard on GRAL/GRAHL); optional halogen bulb available
- C Heavy-duty insulation minimizes heat loss
- **D** Standard brackets are provided
- **E** Aluminized reflector retains full heat intensity and directs more heat towards the edges of the holding surface
- F Metal-sheathed heating element is guaranteed against burnout and breakage for two (2) years
- **G** Protective wire guard supports heating element without affecting heat distribution

ALUMINUM STRIP HEATERS WITH LIGHTS

| ALUIVIIIVUIV | i 3 i nur | IILAIL | nə Wiin Liuniə | | |
|--------------|-----------------|--------|--------------------------------|-------|-------------|
| Model* | No. of Bulbs | Width | Voltage Single Phase | Watts | Ship Weight |
| Standard Wat | t | | | | |
| GRAL-18 | 2 | 18" | 120, 120/208, 120/240 | 370 | 9 lbs. |
| GRAL-24 | 2 | 24" | 120, 120/208, 120/240 | 470 | 10 lbs. |
| GRAL-30 | 2 | 30" | 120, 120/208, 120/240 | 570 | 12 lbs. |
| GRAL-36 | 3 | 36" | 120, 120/208, 120/240 | 755 | 13 lbs. |
| GRAL-42 | 3 | 42" | 120, 120/208, 120/240 | 855 | 15 lbs. |
| GRAL-48 | 4 | 48" | 120, 120/208, 120/240 | 1040 | 17 lbs. |
| GRAL-54 | 4 | 54" | 120, 120/208, 120/240 | 1165 | 19 lbs. |
| GRAL-60 | 5 | 60" | 120, 120/208, 120/240 | 1350 | 21 lbs. |
| GRAL-66 | 5 | 66" | 120, 120/208, 120/240 | 1460 | 22 lbs. |
| GRAL-72 | 6 | 72" | 120, 120/208, 120/240 | 1635 | 24 lbs. |
| GRAL-84▼ | 7 | 84" | 120, 120/208, 120/240 | 1920 | 28 lbs. |
| GRAL-96▼ | 8 | 96" | 120, 120/208, 120/240 | 2205 | 32 lbs. |
| GRAL-108 | 9 | 108" | 120, 120/208, 120/240 | 2390 | 36 lbs. |
| GRAL-120 | 10 | 120" | 120, 120/208, 120/240 | 2700 | 40 lbs. |
| GRAL-132 | 11 | 132" | 120, 120/208, 120/240 | 2980 | 44 lbs. |
| GRAL-144 | 12 | 144" | 120, 120/208, 120/240 | 3270 | 48 lbs. |

- * Does not include Remote Control Box (RMB), see pages 34 and 35.
- When using an infinite control with 120V model, additional switch(es) and tandem (end-to-end) elements are required; cord not available.
- ▲ 120V models require additional switches and tandem (end-to-end) elements.

All Aluminum Strip Heater Models with Lights Feature:

Toggle Switch (max. 15 Amps) Location: Chef's left side – light side (unless otherwise specified).

Leads: 3' conduit with leads – server's right. NEMA 5-15P cord available on 120V models 72" or less with C-leg, T-leg stand or hook-chain mount. GRAHL-54, GRAHL-60, GRAL-66 & GRAL-72 require NEMA 5-20P cord for Canada.

GRAHL-66 & GRAHL-72 require NEMA 5-20P cord — not available for Canada. **Dimensions:** 18"-144"W x 9"D x $2^1/2$ "H.

OPTIONS - PAGE 8

RECOMMENDED MOUNTING HEIGHTS - PAGE 32

ALUMINUM STRIP HEATERS WITH LIGHTS

| | No. of | | Voltage | | |
|-----------------------|--------|-------|-----------------------|-------|-------------|
| Model* | Bulbs | Width | Single Phase | Watts | Ship Weight |
| High Watt | | | | | |
| GRAHL-18 | 2 | 18" | 120, 120/208, 120/240 | 470 | 9 lbs. |
| GRAHL-24 | 2 | 24" | 120, 120/208, 120/240 | 620 | 10 lbs. |
| GRAHL-30 | 2 | 30" | 120, 120/208, 120/240 | 780 | 12 lbs. |
| GRAHL-36 | 3 | 36" | 120, 120/208, 120/240 | 980 | 13 lbs. |
| GRAHL-42 | 3 | 42" | 120, 120/208, 120/240 | 1130 | 16 lbs. |
| GRAHL-48 | 4 | 48" | 120, 120/208, 120/240 | 1340 | 17 lbs. |
| GRAHL-54 | 4 | 54" | 120, 120/208, 120/240 | 1490 | 19 lbs. |
| GRAHL-60 | 5 | 60" | 120, 120/208, 120/240 | 1700 | 21 lbs. |
| GRAHL-66♥ | 5 | 66" | 120, 120/208, 120/240 | 1860 | 22 lbs. |
| GRAHL-72▼ | 6 | 72" | 120, 120/208, 120/240 | 2085 | 34 lbs. |
| GRAHL-84 [▲] | 7 | 84" | 120, 120/208, 120/240 | 2470 | 28 lbs. |
| GRAHL-96▲ | 8 | 96" | 120, 120/208, 120/240 | 2880 | 33 lbs. |
| GRAHL-108 | 9 | 108" | 120, 120/208, 120/240 | 3040 | 36 lbs. |
| GRAHL-120 | 10 | 120" | 120, 120/208, 120/240 | 3400 | 40 lbs. |
| GRAHL-132 | 11 | 132" | 120, 120/208, 120/240 | 3780 | 44 lbs. |
| GRAHL-144 | 12 | 144" | 120, 120/208, 120/240 | 4170 | 48 lbs. |

ACCESSORIES (available for purchase at any time)

| ADJ ANGLE | Adjustable Angle Brackets (GRA, GRAH models only) |
|-------------|--|
| ADJ ANGLE 7 | 7" tall Adjustable Angle Brackets |
| GR-ANGLE | Adjustable Angle Brackets (GR and GRH models only) |
| CHAIN 1 | Chain Suspension (see page 33 for illustration) |

Chef LED Adjustable Bulbs – GRAL, GRAHL models only (120V) – Require pass-through usage – GRAHL models must be 10" or higher from surface – Contact your local representative or the factory for up-to-date listing of installations and applicable models –

 CLED-2700-120
 Warm Light

 CLED-3000-120
 Warm Light

 CLED-4000-120
 Cool Light



Chef LED Bulb

Glo-Ray

Glo-Ray

Aluminum Housing

GRAHL-XX

L=Lights

No Character = No Lights

H = High Wattage

No Character = Standard Wattage

ONE (1) YEAR ON-SITE PARTS AND LABOR WARRANTY, PLUS ONE (1) ADDITIONAL YEAR PARTS-ONLY WARRANTY ON ALL GLO-RAY® METAL-SHEATHED HEATING ELEMENTS.



GRAHL-48 with optional sneeze guard

| Designer Colors | s, Aluminum models 18"-144" – Non-standard colors are non-returnable – Clear Anodized Standard – |
|----------------------------|--|
| COLOR-6 | 6" Housing for GRA and GRAH models |
| COLOR-9 | 9" Housing for GRAL and GRAHL models |
| | RED Warm Red GRAY Gray Granite NAVY Navy Blue COPPER Antique Copper BLACK Black WHITE White Granite GREEN Hunter Green |
| Gloss Finishes, GLOSS-6 | Aluminum models 18"-144" – Non-standard colors are non-returnable – 6" Housing for GRA and GRAH models |
| GLOSS-9 | 9" Housing for GRAL and GRAHL models |
| | RRED Radiant Red GGRAY Glossy Gray BBLACK Bold Black GGOLD Gleaming Gold BBLUE Brilliant Blue |
| IND. LGT | Indicator Light (Remote Control only on all tandem element units) |
| Extended Electr | ical Leads – Extended beyond standard 3' Conduit (must specify Lead Length) – 1'-5' |
| LEADSO LEADS10 | 6'-10' |
| LEADS10 | 11'-15' |
| LEADS10 | 16'-20' |
| 9.375BP1 | 93/8" Sneeze Guard – one side (Aluminum models only) |
| 9.375BP2 | 9%" Sneeze Guard – two sides (Aluminum models only) |
| 14BP1 | 14" Sneeze Guard – one side (Aluminum models only) |
| 14BP2 | 14" Sneeze Guard – two sides (Aluminum models only) |
| HAL | Halogen Bulb in lieu of standard Display Light (60 Watt) - Aluminum models only |
| NO BULB | No Bulb option (GRAL, GRAHL models only) |
| LIGHTS-ADD'L | Extra Lamps – installed (max. two per foot less one – one per foot is standard). Must be ordered with Remote Switches only (Aluminum models only) |
| 3 ANEAL REFL | Bright Annealed Reflector for Lights (Aluminum models only) |
| NO CONTROL | No Control included - requires selection of RMB2 Control (see page 34) |
| BLT INF | Infinite Control built-in in lieu of Toggle Control (max. 12.2 Amps) – Remote installation recommended |
| REM INF | Remote Infinite Switch in lieu of Toggle Switch (max. 12.2 Amps) |
| REM TOG | Remote Toggle Switch (max. 15 Amps) |
| RMB | Remote Box (available in <i>Designer</i> Colors or Gloss Finishes) – Non-standard colors are non-returnable – See pages 34 and 3 : |
| ATL | Adjustable Tubular Stands (10"-14") – not available in <i>Designer</i> Colors and not available with Cord |
| NTL-10, -12 | Non-Adjustable Tubular Stands (specify 10" or 12" clearance) – not available with Cord |
| NTL-14, -16 | Non-Adjustable Tubular Stands (specify 14" or 16" clearance) – not available with Cord |
| NTL-PAINT | Designer Color or Gloss Finish for Non-Adjustable Tubular Stands – Non-standard colors are non-returnable – |
| CL-LOW | C-Leg Stands for Standard Watt – 10" clearance (for models up to 72" wide) – only available with Cord |
| CL-HIGH | C-Leg Stands for High Watt – 13½" clearance (for models up to 72" wide) – only available with Cord |
| TL-10 | T-Leg Stand for Standard Watt – 10" clearance (for models only up to 72" wide) – only available with Cord |
| TL-13 | T-Leg Stands – 13½" clearance (for models up to 72" wide) – only available with Cord |
| TL-16 | T-Leg Stands – 16" clearance (for models up to 72" wide) – only available with Cord |
| TL-18 | T-Leg Stands – 18" clearance (for models up to 72" wide) – only available with Cord |
| CAP | Attached 6' Cord & Plug Set on models up to 72" wide. Requires standard Chain Mount Kit (two [2] S Hooks with two [2] 6" Lengths of Chain), or add optional C-leg Stands or T-leg Stands — 120V models only |
| CHAIN-HOOK | Two (2) S Hooks with two (2) 6" Lengths of Chain |



Glo-Ray® Dual Infrared Strip Heaters

Create a deeper holding area with Glo-Ray® Aluminum Dual Infrared Strip Heaters mounted side-by-side, keeping hot food at optimum serving temperatures. The pre-focused heat pattern directs heat from a metalsheathed element across the entire holding surface. The continuous aluminum housing and heavy-duty mountings ensure the durability and quality of Hatco products.

Toggle Switch: Max. 15 Amps Infinite Switch: Max. 12.2 Amps

- · Ensures maximum flavor, safety and holding time
- Provides even heat distribution no "cold spots"
- Sturdy extruded aluminum housings that do not sag, from 18" to 144" in 12" increments
- Reflector does not blacken, maintaining a consistent heat pattern
- Protective wire quard supports heating element without affecting heat distribution
- 3" or 6" spacer available
- Heavy-duty insulation minimizes heat loss
- Additional reflector styles and lower wattage elements available; consult factory for more information



| ALUMINUM DUAL | STRIP HEATERS WITH CONDUIT |
|---------------|----------------------------|
| | |

| ALUMINUM DU | AL STRIP | HEATERS WITH | H CONDU | <u> </u> |
|-----------------------|----------|---------------|---------|-------------|
| | | Voltage | | |
| Model* | Width | Single Phase | Watts | Ship Weight |
| Standard Watt | | | | |
| GRA-18D | 18" | 120, 208, 240 | 500 | 14 lbs. |
| GRA-24D | 24" | 120, 208, 240 | 700 | 16 lbs. |
| GRA-30D | 30" | 120, 208, 240 | 900 | 18 lbs. |
| GRA-36D | 36" | 120, 208, 240 | 1150 | 19 lbs. |
| GRA-42D | 42" | 120, 208, 240 | 1350 | 23 lbs. |
| GRA-48D | 48" | 120, 208, 240 | 1600 | 27 lbs. |
| GRA-54D | 54" | 120, 208, 240 | 1850 | 30 lbs. |
| GRA-60D | 60" | 120, 208, 240 | 2100 | 35 lbs. |
| GRA-66D | 66" | 120, 208, 240 | 2320 | 36 lbs. |
| GRA-72D | 72" | 120, 208, 240 | 2550 | 40 lbs. |
| GRA-84D▼ | 84" | 120, 208, 240 | 3000 | 50 lbs. |
| GRA-96D▼ | 96" | 120, 208, 240 | 3450 | 52 lbs. |
| GRA-108D | 108" | 120, 208, 240 | 3700 | 59 lbs. |
| GRA-120D | 120" | 120, 208, 240 | 4200 | 66 lbs. |
| GRA-132D | 132" | 120, 208, 240 | 4640 | 73 lbs. |
| GRA-144D | 144" | 120, 208, 240 | 5100 | 80 lbs. |
| High Watt | | | | |
| GRAH-18D | 18" | 120, 208, 240 | 700 | 14 lbs. |
| GRAH-24D | 24" | 120, 208, 240 | 1000 | 16 lbs. |
| GRAH-30D | 30" | 120, 208, 240 | 1320 | 18 lbs. |
| GRAH-36D | 36" | 120, 208, 240 | 1600 | 19 lbs. |
| GRAH-42D | 42" | 120, 208, 240 | 1900 | 23 lbs. |
| GRAH-48D | 48" | 120, 208, 240 | 2200 | 27 lbs. |
| GRAH-54D | 54" | 120, 208, 240 | 2500 | 30 lbs. |
| GRAH-60D | 60" | 120, 208, 240 | 2800 | 35 lbs. |
| GRAH-66D▼ | 66" | 120, 208, 240 | 3120 | 36 lbs. |
| GRAH-72D▼ | 72" | 120, 208, 240 | 3450 | 40 lbs. |
| GRAH-84D▲ | 84" | 120, 208, 240 | 4100 | 50 lbs. |
| GRAH-96D [▲] | 96" | 120, 208, 240 | 4800 | 52 lbs. |
| GRAH-108D | 108" | 120, 208, 240 | 5000 | 59 lbs. |
| GRAH-120D | 120" | 120, 208, 240 | 5600 | 66 lbs. |
| GRAH-132D | 132" | 208, 240 | 6240 | 73 lbs. |
| GRAH-144D | 144" | 208, 240 | 6900 | 80 lbs. |



standard 3" spacer

All Aluminum Dual Strip Heater Models Feature:

Toggle Switch (max. 15 Amps) Location: Chef's left side (unless otherwise specified).

Leads: 3' conduit with leads - server's right.

Dimensions: With 3" Spacer (Standard): 18"-144"W x 15"D x 21/2"H. With 6" Spacer: 18"-144"W x 18"D x 21/2"H.

OPTIONS AND ACCESSORIES - PAGE 11 RECOMMENDED MOUNTING HEIGHTS – PAGE 32

NOTE: 120V models may require additional switches.

ONE (1) YEAR ON-SITE PARTS AND LABOR WARRANTY, PLUS ONE (1) ADDITIONAL YEAR PARTS-ONLY WARRANTY ON ALL GLO-RAY® METAL-SHEATHED HEATING ELEMENTS.



^{*} Does not include Remote Control Box (RMB), see pages 34 and 35.

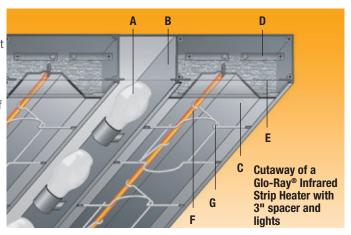
[▼] When using an infinite control with 120V model, additional switch(es) and tandem (end-to-end) elements are required.

^{▲ 120}V models require additional switches and tandem (end-to-end) elements.

Glo-Ray® Dual Infrared Strip Heaters with Lights

- A Shown with optional lights (shatter-resistant incandescent lights or halogen bulbs available)
- **B** Sturdy extruded aluminum housings that do not sag, from 18" up to 144" in 12" increments
- **C** Reflector does not blacken, maintaining a consistent heat pattern
- D Standard hanger tab is provided for under shelf or chain installation
- E Heavy-duty insulation minimizes heat loss
- F Metal-sheathed heating element is guaranteed against burnout and breakage for two (2) years
- **G** Protective wire guard supports heating element without affecting heat distribution

Toggle Switch: Max. 15 Amps Infinite Switch: Max. 12.2 Amps



ALUMINUM DUAL STRIP HEATERS WITH LIGHTS AND CONDUIT

| | No. of | | Voltage | | |
|---------------|--------|-------|-----------------------|-------|-------------|
| Model* | Bulbs | Width | Single Phase | Watts | Ship Weight |
| Standard Watt | | | | | |
| GRAL-18D | 2 | 18" | 120, 120/208, 120/240 | 620 | 14 lbs. |
| GRAL-24D | 2 | 24" | 120, 120/208, 120/240 | 820 | 16 lbs. |
| GRAL-30D | 2 | 30" | 120, 120/208, 120/240 | 1020 | 19 lbs. |
| GRAL-36D | 3 | 36" | 120, 120/208, 120/240 | 1330 | 22 lbs. |
| GRAL-42D | 3 | 42" | 120, 120/208, 120/240 | 1530 | 25 lbs. |
| GRAL-48D | 4 | 48" | 120, 120/208, 120/240 | 1840 | 29 lbs. |
| GRAL-54D | 4 | 54" | 120, 120/208, 120/240 | 2090 | 33 lbs. |
| GRAL-60D | 5 | 60" | 120, 120/208, 120/240 | 2400 | 37 lbs. |
| GRAL-66D | 5 | 66" | 120, 120/208, 120/240 | 2620 | 39 lbs. |
| GRAL-72D | 6 | 72" | 120, 120/208, 120/240 | 2910 | 42 lbs. |
| GRAL-84D▼ | 7 | 84" | 120, 120/208, 120/240 | 3420 | 47 lbs. |
| GRAL-96D▼ | 8 | 96" | 120, 120/208, 120/240 | 3930 | 56 lbs. |
| GRAL-108D | 9 | 108" | 120, 120/208, 120/240 | 4240 | 64 lbs. |
| GRAL-120D | 10 | 120" | 120, 120/208, 120/240 | 4800 | 72 lbs. |
| GRAL-132D | 11 | 132" | 120, 120/208, 120/240 | 5300 | 79 lbs. |
| GRAL-144D | 12 | 144" | 120, 120/208, 120/240 | 5820 | 86 lbs. |
| High Watt | | | | | |
| GRAHL-18D | 2 | 18" | 120, 120/208, 120/240 | 820 | 14 lbs. |
| GRAHL-24D | 2 | 24" | 120, 120/208, 120/240 | 1120 | 16 lbs. |
| GRAHL-30D | 2 | 30" | 120, 120/208, 120/240 | 1440 | 19 lbs. |
| GRAHL-36D | 3 | 36" | 120, 120/208, 120/240 | 1780 | 22 lbs. |
| GRAHL-42D | 3 | 42" | 120, 120/208, 120/240 | 2080 | 25 lbs. |
| GRAHL-48D | 4 | 48" | 120, 120/208, 120/240 | 2440 | 29 lbs. |
| GRAHL-54D | 4 | 54" | 120, 120/208, 120/240 | 2740 | 33 lbs. |
| GRAHL-60D | 5 | 60" | 120, 120/208, 120/240 | 3100 | 37 lbs. |
| GRAHL-66D▼ | 5 | 66" | 120, 120/208, 120/240 | 3420 | 39 lbs. |
| GRAHL-72D* | 6 | 72" | 120, 120/208, 120/240 | 3810 | 42 lbs. |
| GRAHL-84D▲ | 7 | 84" | 120, 120/208, 120/240 | 4520 | 47 lbs. |
| GRAHL-96D▲ | 8 | 96" | 120, 120/208, 120/240 | 5280 | 56 lbs. |
| GRAHL-108D' | 9 | 108" | 120, 120/208, 120/240 | 5540 | 64 lbs. |
| GRAHL-120D' | 10 | 120" | 120, 120/208, 120/240 | 6200 | 72 lbs. |
| GRAHL-132D' | 11 | 132" | 120/208, 120/240 | 6900 | 79 lbs. |
| GRAHL-144D | 12 | 144" | 120/208, 120/240 | 7620 | 86 lbs. |

- * Does not include Remote Control Box (RMB), see pages 34 and 35.
- ▼ When using an infinite control with 120V model, additional switch(es) and tandem (end-to-end) elements are required.
- ▲ 120V models require additional switches and tandem (end-to-end) elements.
- Available with RMB or remote switch only.

All Aluminum Dual Strip Heater Models with Lights Feature:

Toggle Switch (max. 15 Amps) Location: Chef's left side (unless otherwise specified).

Leads: 3' conduit with leads - server's right.

Dimensions: With 3" Spacer (Standard): 15"D x 21/2"H.

With 6" Spacer: 18"D x 21/2"H.

OPTIONS AND ACCESSORIES – PAGE 11
RECOMMENDED MOUNTING HEIGHTS – PAGE 32

ONE (1) YEAR ON-SITE PARTS AND LABOR WARRANTY, PLUS ONE (1) ADDITIONAL YEAR PARTS-ONLY WARRANTY ON ALL GLO-RAY® METAL-SHEATHED HEATING ELEMENTS.





GRAH-60D with standard 3" spacer

OPTIONS (available at time of purchase only)

Designer Colors, Aluminum models 18"-144" - Non-standard colors are non-returnable - Clear Anodized Standard -

COLOR-15, -18 15" and 18" Housings for GRA, GRAH, GRAL and GRAHL Dual models

| R | ED | Warm Red | GRAY | Gray Granite | NAVY | Navy Blue | COPPER | Antique Copper |
|---|------|----------|-------|---------------|-------|--------------|--------|----------------|
| В | LACK | Black | WHITE | White Granite | GREEN | Hunter Green | | |

Gloss Finishes, Aluminum models 18"-144" - Non-standard colors are non-returnable -

GLOSS-15, -18 15" and 18" Housings for GRA, GRAH, GRAL and GRAHL Dual models

| RRED | Radiant Red | GGRAY | Glossy Gray | BBLACK | Bold Black |
|-------|---------------|-------|----------------|--------|------------|
| GGOLD | Gleaming Gold | BBLUE | Brilliant Blue | | |

IND. LGT Indicator Light (Remote Control only)

Extended Electrical Leads - Extended beyond standard 3' Conduit (must specify Lead Length) -

| LEADOU | 1 -0 |
|----------|----------|
| LEADS10 | 6'-10' |
| LEADS15 | 11'-15' |
| LEADS20 | 16'-20' |
| 0 275PD1 | 03/s" Cn |

Sneeze Guard - one side 9.375BP 9.375BP2 93/8" Sneeze Guard - two sides 14BP1 14" Sneeze Guard - one side

14BP2 14" Sneeze Guard – two sides Halogen Bulb in lieu of standard Display Light (60 Watt) HAL NO BULB No Bulb option (GRAL-xxD, GRAHL-xxD models only)

LIGHTS-ADD'L Extra Lamps - installed (max. two per foot less one - one per foot is standard) 3 ANEAL REFL Bright Annealed Reflector for Lights with 3" Spacer

6 ANEAL REFL Bright Annealed Reflector for Lights with 6" Spacer

NO CONTROL No Control included for Dual models - requires selection of RMB2 Control (see page 34) **REM INF** Remote Infinite Switches (max. 12.2 Amps)

REM TOG Remote Toggle Switches (max. 15 Amps)

RMB

Remote Box (available in *Designer* Colors or Gloss Finishes) – Non-standard colors are non-returnable Adjustable Tubular Stands (10"-14") – not available in Designer Colors (Dual models require two [2] pairs) ATL-D NTL-10-D, -12-D Non-Adjustable Tubular Stands (specify 10" or 12" clearance) – Dual models require two (2) pairs

NTL-14-D, -16-D Non-Adjustable Tubular Stands (specify 14" or 16" clearance) – Dual models require two (2) pairs

NTL-PAINT-D Designer Color or Gloss Finish for Non-Adjustable Tubular Stands – Non-standard colors are non-returnable – Dual models require two (2) pairs

ACCESSORIES (available for purchase at any time)

ADJ ANGLE-D Adjustable Angle Brackets for Dual models (Dual models require two [2] pairs)

ADJ ANGLE7-D 7" tall Adjustable Angle Brackets for Dual models (Dual models require two [2] pairs)

CHAIN 1 Chain Suspension (see page 33 for illustration)

Chef LED Adjustable Bulbs – GRAL-xxD, GRAHL-xxD models only (120V) – Require pass-through usage only – GRAL-xxD models must be 15" or higher from surface (GRAHL-xxD models must be 18" or higher from surface) - Contact your local representative or the factory for up-to-date listing of installations and applicable models -

CLED-2700-120 Warm Light

CLED-3000-120 Warm Light

CLED-4000-120 Cool Light

COLORS AND FINISHES – PAGE 36



Glo-Ray[®] Max Watt Infrared Strip Heaters

Safely hold the temperature of your product without drying out or further cooking food with Hatco's Glo-Ray® Max Watt Infrared Strip Heaters. The end result is hot, fresh food that's ready-to-serve. The continuous aluminum housing and heavy-duty mountings ensure the durability and quality of Hatco products.

- Features 25% greater wattage output than Glo-Ray high watt by comparison with single units varying in watts from 450 to 4150 watts; and units with lights varying from 570 to 4870 watts
- Sturdy extruded aluminum housings that do not sag, from 18" to 72" in 6" increments and 84" to 144" in 12" increments
- Protective wire guards under heating element
- Heavy-duty insulation minimizes heat loss
- Available options include an electronic infinite control with relay in a remote control enclosure
- Shatter-resistant incandescent lights (standard on GRAML models) enhance product display while safeguarding food products from bulb breakage.
 An optional halogen bulb may be used in lieu of incandescents
- Additional reflector styles available; consult factory for more information



GRAML-36 with shatterresistant incandescent lights and standard angle brackets

GRAM-36

| ALUMINUM MAX WATT INFRARED STRIP HEATERS | | | | | | | | |
|--|-------|---------------|-------|--------------------------|--|--|--|--|
| | | Voltage | | | | | | |
| Model* | Width | Single Phase | Watts | Ship Weight ⁺ | | | | |
| Max Watt | | | | | | | | |
| GRAM-18 | 18" | 120, 208, 240 | 450 | 6 lbs. | | | | |
| GRAM-24 | 24" | 120, 208, 240 | 650 | 7 lbs. | | | | |
| GRAM-30 | 30" | 120, 208, 240 | 825 | 8 lbs. | | | | |
| GRAM-36 | 36" | 120, 208, 240 | 1000 | 9 lbs. | | | | |
| GRAM-42 | 42" | 120, 208, 240 | 1175 | 10 lbs. | | | | |
| GRAM-48 | 48" | 120, 208, 240 | 1300 | 11 lbs. | | | | |
| GRAM-54 | 54" | 120, 208, 240 | 1500 | 13 lbs. | | | | |
| GRAM-60 | 60" | 120, 208, 240 | 1700 | 14 lbs. | | | | |
| GRAM-66 ^A | 66" | 120, 208, 240 | 1875 | 16 lbs. | | | | |
| GRAM-72♣ | 72" | 120, 208, 240 | 2075 | 17 lbs. | | | | |
| GRAM-84♣ | 84" | 120, 208, 240 | 2400 | 19 lbs. | | | | |
| GRAM-96▼▲ | 96" | 120, 208, 240 | 2675 | 21 lbs. | | | | |
| GRAM-108≻ | 108" | 208, 240 | 3000 | 23 lbs. | | | | |
| GRAM-120≻ | 120" | 208, 240 | 3400 | 26 lbs. | | | | |
| GRAM-132≻ | 132" | 208, 240 | 3750 | 30 lbs. | | | | |
| GRAM-144 > | 144" | 208, 240 | 4150 | 33 lbs. | | | | |

- Includes Remote Control Enclosure with toggle switch(es) and indicator light(s) or attached Control Enclosure with toggle switch(es) except as
- ➤ Available with Remote Control Enclosure only.
- * Add 2-8 lbs. depending on Remote Control Box (RMB)
- Electronic infinite control with 120V model requires additional switch(es) and tandem (end-to-end) elements; cord not available.
- ▲ 120V models require additional switches and tandem (end-to-end) elements.
- ▶ 120V models available with RMB (GRAM-66, -72, -84, -96 only).

All Aluminum Max Watt Infrared Strip Heater Models Feature:

Includes: Angle brackets and attached or Remote Control Enclosure Leads: 3' conduit with leads – server's right.

Dimensions: 18"-144"W x 6"D x 2½"H.

OPTIONS AND ACCESSORIES – PAGE 13
RECOMMENDED MOUNTING HEIGHTS – PAGE 32

ALUMINUM MAX WATT INFRARED STRIP HEATERS WITH LIGHTS

| Model+ | No. of Bulbs | Width | Voltage Single Phase | Watts | Ship Weight |
|-----------------------|-----------------|-------|--------------------------------|-------|-------------------------|
| Max Watt | | | | | |
| GRAML-18 | 2 | 18" | 120, 120/208, 120/240 | 570 | 9 lbs. |
| GRAML-24 | 2 | 24" | 120, 120/208, 120/240 | 770 | 10 lbs. |
| GRAML-30 | 2 | 30" | 120, 120/208, 120/240 | 945 | 11 lbs. |
| GRAML-36 | 3 | 36" | 120, 120/208, 120/240 | 1180 | 13 lbs. |
| GRAML-42 | 3 | 42" | 120, 120/208, 120/240 | 1355 | 15 lbs. |
| GRAML-48 | 4 | 48" | 120, 120/208, 120/240 | 1540 | 17 lbs. |
| GRAML-54 | 4 | 54" | 120, 120/208, 120/240 | 1740 | 19 lbs. |
| GRAML-60° | 5 | 60" | 120, 120/208, 120/240 | 2000 | 21 lbs. |
| GRAML-66 ⁴ | 5 | 66" | 120, 120/208, 120/240 | 2175 | 22 lbs. |
| GRAML-72* | 6 | 72" | 120, 120/208, 120/240 | 2435 | 24 lbs. |
| GRAML-84♣³ | 7 | 84" | 120, 120/208, 120/240 | 2820 | 28 lbs. |
| GRAML-96▼▲≻ | 8 | 96" | 120, 120/208, 120/240 | 3155 | 32 lbs. |
| GRAML-108≻ | 9 | 108" | 120/208, 120/240 | 3540 | 36 lbs. |
| GRAML-120≻ | 10 | 120" | 120/208, 120/240 | 4000 | 40 lbs. |
| GRAML-132≻ | 11 | 132" | 120/208, 120/240 | 4410 | 44 lbs. |
| GRAML-144 > | 12 | 144" | 120/208, 120/240 | 4870 | 48 lbs. |

- Includes Remote Control Enclosure with toggle switch(es) and indicator light(s) or attached Control Enclosure with toggle switch(es) except as noted.
- Available with Remote Control Enclosure only.
- * Add 2-8 lbs. depending on Remote Control Box (RMB).
- Electronic infinite control with 120V model requires additional switch(es) and tandem (end-to-end) elements; cord not available.
- ▲ 120V models require additional switches and tandem (end-to-end) elements.
- ▶ 120V models available with RMB (GRAM-66, -72, -84, -96 only).

All Aluminum Max Watt Infrared Strip Heater Models with Lights Feature:

Includes: Angle brackets and attached or Remote Control Enclosure

Leads: 3' conduit with leads — server's right. **Dimensions:** 18"-144"W x 9"D x 2½"H.





OPTIONS (available at time of purchase only)

| | 01111 | | | -standard colo | rs are non- | returnable – C | lear Anodi | zea Standara – |
|---|---|---|--|---|---|--------------------|--------------|---|
| COLOR-6 | | for GRAM models | | | | | | |
| COLOR-9 | | for GRAML mode | | | | | | |
| RMB-COLOR | | ntrol Housing in D | | | | | | |
| | RED | Warm Red | | Gray Granite | NAVY | Navy Blue | COPPER | Antique Copper |
| | BLACK | Black | WHITE | White Granite | GREEN | Hunter Green | | |
| Gloss Finishes, A | luminum m | odels 18"-144" | – Non-s | tandard colors | are non-r | eturnable – | | |
| GLOSS-6 | 6" Housing | for GRAM models | | | | | | |
| GLOSS-9 | 9" Housing | for GRAML mode | S | | | | | |
| RMB-GLOSS | Remote Cor | ntrol Housing in G | oss Finis | hes | | | | |
| | RRED | Radiant Red | GGRAY | Glossy Gray | BBLACK | Bold Black | | |
| | GGOLD | Gleaming Gold | BBLUE | Brilliant Blue | | | | |
| Extended Electric | eal Leads – I | Extended hevon | d standa | ard 3' Conduit | (must snei | cify I ead I eng | th) _ | |
| HTLEADS5 | 1'-5' | zatonaca zoyon | a otama | | (maor opor | ony zoud zong | , | |
| HTLEADS10 | 6'-10' | | | | | | | |
| HTLEADS15 | 11'-15' | | | | | | | |
| | | | | | | | | |
| HTLEADS20 | 16'-20' | | | | | | | |
| 3 ANEAL REFL | Bright Anne | aled Reflector for | | | | | | |
| | Bright Anne Remote Cor | ntrol Enclosure with | n Toggle (| Control Switch, E | | nite Control, Rela | y and Indica | ator Light in lieu of standard Remote Control Box |
| 3 ANEAL REFL | Bright Anne Remote Cor | | n Toggle (| Control Switch, E | | nite Control, Rela | y and Indica | ator Light in lieu of standard Remote Control Box |
| 3 ANEAL REFL RMB-GRAM-INF | Bright Anne Remote Cor Non-Adjusta | ntrol Enclosure with | n Toggle (Is (specif | Control Switch, E by 14" or 16" cle | arance) | nite Control, Rela | y and Indica | ator Light in lieu of standard Remote Control Box |
| 3 ANEAL REFL RMB-GRAM-INF NTL-14, -16 | Bright Anne Remote Cor Non-Adjusta Non-Adjusta Non-Adjusta | ntrol Enclosure with able Tubular Stand able Tubular Stand able Tubular Stand | n Toggle (Is (specif Is (specif Is (specif | Control Switch, E fy 14" or 16" cle fy 18" or 20" cle fy 22" or 24" cle | arance) arance) arance) | | | |
| 3 ANEAL REFL RMB-GRAM-INF NTL-14, -16 NTL-18, -20 | Bright Anne Remote Cor Non-Adjusta Non-Adjusta Non-Adjusta | ntrol Enclosure with able Tubular Stand able Tubular Stand | n Toggle (Is (specif Is (specif Is (specif | Control Switch, E fy 14" or 16" cle fy 18" or 20" cle fy 22" or 24" cle | arance) arance) arance) | | | |
| 3 ANEAL REFL RMB-GRAM-INF NTL-14, -16 NTL-18, -20 NTL-22, -24 | Bright Anne Remote Cor Non-Adjusta Non-Adjusta Designer co | ntrol Enclosure with able Tubular Stand able Tubular Stand able Tubular Stand olor or Gloss finish | n Toggle (Is (specif Is (specif Is (specif for Non- | Control Switch, E fy 14" or 16" cle fy 18" or 20" cle fy 22" or 24" cle Adjustable Tubu | arance) arance) arance) lar Stands - | - Non-standard (| colors are n | |
| 3 ANEAL REFL RMB-GRAM-INF NTL-14, -16 NTL-18, -20 NTL-22, -24 NTL-PAINT | Bright Anne Remote Cor Non-Adjusta Non-Adjusta Non-Adjusta Designer co Attached 6' | ntrol Enclosure with able Tubular Stand able Tubular Stand able Tubular Stand olor or Gloss finish | n Toggle (ls (specif ls (specif ls (specif for Non- on mode | Control Switch, E y 14" or 16" cle y 18" or 20" cle y 22" or 24" cle Adjustable Tubu ls up to 48". Rec | arance) arance) arance) lar Stands - | - Non-standard (| colors are n | on-returnable – |
| 3 ANEAL REFL RMB-GRAM-INF NTL-14, -16 NTL-18, -20 NTL-22, -24 NTL-PAINT CAP | Bright Anne Remote Cor Non-Adjusta Non-Adjusta Non-Adjusta Designer co Attached 6' Two (2) S H | ntrol Enclosure with able Tubular Stanc able Tubular Stanc able Tubular Stanc olor or Gloss finish Cord & Plug Set | n Toggle (ls (specif ls (specif ls (specif for Non- on model 6" Lengt | Control Switch, E fy 14" or 16" cle fy 18" or 20" cle fy 22" or 24" cle Adjustable Tubu Is up to 48". Rec hs of Chain | arance) arance) arance) lar Stands - juires stand | - Non-standard (| colors are n | on-returnable – |

ACCESSORIES (available for purchase at any time)

CHAIN 1 Chain Suspension (see page for illustration)

Chef LED Adjustable Bulbs – GRAML models only (120V) – GRAML models require pass-through usage only and unit must be 13" or higher from surface – Contact your local representative or the factory for up-to-date listing of installations and applicable models –

CLED-2700-120 Warm Light CLED-3000-120 Warm Light

CLED-4000-120 Cool Light

COLORS AND FINISHES – PAGE 36



Glo-Ray® Max Watt Dual Infrared Strip Heaters

Create a deeper holding area with Glo-Ray® Max Watt Dual Aluminum Infrared Strip Heaters mounted side-by-side, keeping hot food at optimum serving temperatures. The pre-focused heat pattern directs heat from a metal-sheathed element, bathing the entire holding surface. The continuous aluminum housing and heavy-duty mountings ensure the durability and quality of Hatco products.

- Features 25% greater wattage output than Glo-Ray high watt by comparison with dual units varying in wattage from 900 to 8300 watts; and units with lights varying from 1020 to 9020 watts
- Sturdy extruded aluminum housings that do not sag, from 18" to 72" in 6" increments and 84" to 144" in 12" increments
- Protective wire guard supports heating element without affecting heat distribution
- 3" or 6" spacer available

- Heavy-duty insulation minimizes heat loss
- Shatter-resistant incandescent lights (standard on GRAML models) enhance product display while safeguarding food products from bulb breakage. An optional halogen bulb may be used in lieu of incandescents
- Additional reflector styles available, consult factory for more information



| | | Voltage | | |
|------------------------|-------|---------------|-------|--------------------------|
| Model* | Width | Single Phase | Watts | Ship Weight [⋄] |
| Max Watt | | | | |
| GRAM-18D | 18" | 120, 208, 240 | 900 | 14 lbs. |
| GRAM-24D | 24" | 120, 208, 240 | 1300 | 16 lbs. |
| GRAM-30D | 30" | 120, 208, 240 | 1650 | 18 lbs. |
| GRAM-36D | 36" | 120, 208, 240 | 2000 | 21 lbs. |
| GRAM-42D | 42" | 120, 208, 240 | 2350 | 24 lbs. |
| GRAM-48D | 48" | 120, 208, 240 | 2600 | 27 lbs. |
| GRAM-54D | 54" | 120, 208, 240 | 3000 | 30 lbs. |
| GRAM-60D | 60" | 120, 208, 240 | 3400 | 34 lbs. |
| GRAM-66D [▲] | 66" | 120, 208, 240 | 3750 | 37 lbs. |
| GRAM-72D [▲] | 72" | 120, 208, 240 | 4150 | 41 lbs. |
| GRAM-84D▲ | 84" | 120, 208, 240 | 4800 | 44 lbs. |
| GRAM-96D ^{▲▼} | 96" | 120, 208, 240 | 5350 | 52 lbs. |
| GRAM-108D | 108" | 208, 240 | 6000 | 59 lbs. |
| GRAM-120D | 120" | 208, 240 | 6800 | 66 lbs. |
| GRAM-132D | 132" | 208, 240 | 7500 | 73 lbs. |
| GRAM-144D | 144" | 208, 240 | 8300 | 80 lbs. |

- * Includes Remote Control Enclosure with toggle switch(es) and indicator light(s).
- * Add 2-8 lbs. depending on Remote Control Box (RMB).
- ▼ When using an infinite control with 120V model, additional switch(es) and tandem (end-to-end) elements are required.
- ▲ 120V models require additional switches and tandem (end-to-end) elements.

All Aluminum Max Watt Dual Strip Heater Models Feature:

Includes: Angle brackets and Remote Control Enclosure.

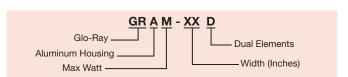
Leads: 3' conduit with leads - server's right.

Dimensions: With 3" Spacer (Standard): 18"-144"W x 15"D x 21/2"H.

With 6" Spacer: 18"-144"W x 18"D x 2½"H.

OPTIONS - PAGE 16

RECOMMENDED MOUNTING HEIGHTS – PAGE 32





Glo-Ray® Max Watt Dual Infrared Strip Heaters with Lights



| ALUMINUM MAX | X WATT D | UAL STR | IP HEATERS WITH LIGI | HTS | |
|--------------------------|-----------------|---------|--------------------------------|-------|-------------|
| Model* | No. of Bulbs | Width | Voltage Single Phase | Watts | Ship Weight |
| Max Watt | | | | | |
| GRAML-18D | 2 | 18" | 120, 120/208, 120/240 | 1020 | 14 lbs. |
| GRAML-24D | 2 | 24" | 120, 120/208, 120/240 | 1420 | 16 lbs. |
| GRAML-30D | 2 | 30" | 120, 120/208, 120/240 | 1770 | 19 lbs. |
| GRAML-36D | 3 | 36" | 120, 120/208, 120/240 | 2180 | 22 lbs. |
| GRAML-42D | 3 | 42" | 120, 120/208, 120/240 | 2530 | 25 lbs. |
| GRAML-48D | 4 | 48" | 120, 120/208, 120/240 | 2840 | 29 lbs. |
| GRAML-54D | 4 | 54" | 120/208, 120/240 | 3240 | 34 lbs. |
| GRAML-60D | 5 | 60" | 120/208, 120/240 | 3700 | 37 lbs. |
| GRAML-66D [▲] | 5 | 66" | 120/208, 120/240 | 4050 | 40 lbs. |
| GRAML-72D [▲] | 6 | 72" | 120/208, 120/240 | 4510 | 42 lbs. |
| GRAML-84D [▲] | 7 | 84" | 120/208, 120/240 | 5220 | 47 lbs. |
| GRAML-96D ^{▲▼≻} | 8 | 96" | 120/208, 120/240 | 5830 | 56 lbs. |
| GRAML-108D≻ | 9 | 108" | 120/208, 120/240 | 6540 | 64 lbs. |
| GRAML-120D> | 10 | 120" | 120/208, 120/240 | 7400 | 72 lbs. |
| GRAML-132D≻ | 11 | 132" | 120/208, 120/240 | 8160 | 79 lbs. |
| GRAML-144D≻ | 12 | 144" | 120/208, 120/240 | 9020 | 86 lbs. |

- + Includes Remote Control Enclosure with toggle switch(es) and indicator light(s).
- Add 2-8 lbs. depending on Remote Control Box (RMB).
- ▼ When using an infinite control with 120V model, additional switch(es) and tandem (end-to-end) elements are required.
- ▲ 120V models require additional switches and tandem (end-to-end) elements.
- ➤ Available with Remote Control Enclosure, RMB-GRAM-INF only (see page 16).

Note: Other control options available; consult factory.

All Aluminum Max Watt Dual Strip Heater Models with Lights Feature:

Includes: Angle brackets and Remote Control Enclosure. **Leads:** 3' conduit with leads — server's right.

Dimensions: With 3" Spacer (Standard): 15"D x 2½"H.

With 6" Spacer: 18"D x 21/2"H.

OPTIONS - PAGE 16

RECOMMENDED MOUNTING HEIGHTS – PAGE 32

Glo-Ray _____ Dual Elements

Aluminum Housing _____ Width (Inches)

Max Watt _____ Incandescent Light



| Designer Colors. | Aluminum models 18"-144" – Non-standard colors are non-returnable – Clear Anodized Standard – | |
|-------------------|--|------|
| | 15" and 18" Housings for GRAM and GRAML Dual models | |
| RMB-COLOR | Remote Control Housing in Designer Colors | |
| | RED Warm Red GRAY Gray Granite NAVY Navy Blue COPPER Antique Copper | |
| | BLACK Black WHITE White Granite GREEN Hunter Green | |
| Gloss Finishes, A | Muminum models 18"-144" – Non-standard colors are non-returnable – | |
| | 15" and 18" Housings for GRAM and GRAML Dual models | |
| RMB-GLOSS | Remote Control Housing in Gloss Finishes | |
| | RRED Radiant Red GGRAY Glossy Gray BBLACK Bold Black | |
| | GGOLD Gleaming Gold BBLUE Brilliant Blue | |
| Extended Electric | cal Leads – Extended beyond standard 3' Conduit (must specify Lead Length) – | |
| HTLEADS5 | 1'-5' | |
| HTLEADS10 | 6'-10' | |
| HTLEADS15 | 11'-15' | |
| HTLEADS20 | 16'-20' | |
| RMB-GRAM-INF | 33 | X |
| 3 ANEAL REFL | Bright Annealed Reflector for Lights with 3" Spacer | |
| 6 ANEAL REFL | Bright Annealed Reflector for Lights with 6" Spacer | |
| | Non-Adjustable Tubular Stands (specify 18" or 20" clearance) – Dual models require two (2) pairs | |
| | Non-Adjustable Tubular Stands (specify 22" or 24" clearance) – Dual models require two (2) pairs | |
| NTL-PAINT-D | Designer Color or Gloss Finish for Non-Adjustable Tubular Stands – Non-standard colors are non-returnable – Dual models require two (2) | pair |
| NO BULB | Halogen Bulb in lieu of Incandescent Display Light (60 Watt) | |
| NO BOLB | No Bulb option (GRAML-xxD models only) | |



Glo-Ray® Narrow Halogen Strip Heaters

Hatco Glo-Ray® Narrow Halogen Strip Heaters are great for use in tight spaces and keep the focus on food items being displayed. Even the most delicate dishes hold that just-prepared look.

- Sleek, slim design with just 21/8" height and 4" depth
- Halogen heat source is controlled by a dimmer switch, allowing maximum flexibility
- Xenon bulbs, controlled by a toggle switch, light food product when no extra heat is desired
- Available in widths from 18" to 72" for GRN4 models, and 24" to 72" for GRN4L models



GRN4-36, in standard *Designer* Black, uses halogen heat (standard angle brackets not shown)

NARROW HALOGEN STRIP HEATERS No. of Ship Model **Elements** Width Watts Weight[□] GRN4-18 18" 400 8 lbs. GRN4-24 24" 400 8 lbs. GRN4-30 2 30" 400 10 lbs. GRN4-36 3 36' 600 11 lbs GRN4-42 3 42" 600 12 lbs. **GRN4-48** 3 48" 600 12 lbs. GRN4-54 54" 800 4 15 lbs. GRN4-60 60' 800 15 lbs. **GRN4-66** 5 66" 1000 17 lbs. GRN4-72 72' 1000 18 lbs.

☐ Includes Remote Control Enclosures with dimmer and toggle(s)

All Narrow Halogen Models with Conduit Feature:

Voltage: 120, single phase.

Leads: 6" leads.

Models Shipped with: 3' conduit with leads, angle brackets and Remote Control Enclosure with switch(es).

Dimensions: 18" to 72"W x 4"D x 21/8"H.

Remote Control Enclosures



For GRN4 models: One dimmer and one toggle switch



For GRN4L models: One dimmer and two toggle switches

NARROW HALOGEN STRIP HEATERS WITH XENON LIGHTS

| Model | No. of Elements | No. of Bulbs | Width | Watts | Ship Weight□ |
|----------|--------------------|-----------------|-------|-------|--------------|
| GRN4L-24 | 2 | 1 | 24" | 450 | 9 lbs. |
| GRN4L-30 | 2 | 1 | 30" | 450 | 10 lbs. |
| GRN4L-36 | 3 | 2 | 36" | 700 | 13 lbs. |
| GRN4L-42 | 3 | 2 | 42" | 700 | 14 lbs. |
| GRN4L-48 | 3 | 2 | 48" | 700 | 14 lbs. |
| GRN4L-54 | 4 | 3 | 54" | 950 | 17 lbs. |
| GRN4L-60 | 4 | 3 | 60" | 950 | 18 lbs. |
| GRN4L-66 | 5 | 4 | 66" | 1200 | 21 lbs. |
| GRN4L-72 | 5 | 4 | 72" | 1200 | 21 lbs. |

[☐] Includes Remote Control Enclosures with dimmer and toggle(s).

All Narrow Halogen Models with Lights and Conduit Feature:

Voltage: 120, single phase.

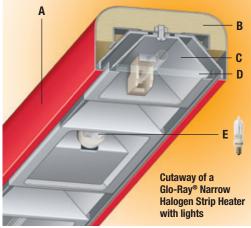
Leads: 6" leads.

Models Shipped with: 3' conduit with leads, angle brackets and Remote Control Enclosure with switch(es).

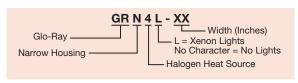
Dimensions: 24" to 72"W x 4"D x 21/8"H.

OPTIONS - PAGE 18

RECOMMENDED MOUNTING HEIGHTS - PAGE 32



- A Powdercoated steel continuous housing in a variety of colors
- **B** Heavy-duty insulation minimizes heat loss
- **C** Aluminized reflector retains full heat intensity and directs more heat towards the edges of the holding surface
- **D** Ceramic glass shields provide a safety barrier for the xenon and halogen bulbs
- **E** Xenon bulbs light food when no extra heat is needed





| Designer Golor | s – Non-standa RED BLACK | r d colors are no Warm Red Black | on-returnabl GRAY WHITE | le – Black Standa Gray Granite White Granite | rd – Navy Green | Navy Blue Hunter Green | COPPER | Antique Copper |
|-----------------|--|---|--|--|-----------------------|---------------------------|----------------|----------------|
| Gloss Finishes | – <i>Non-standard</i> SWHITE RRED* | d colors are non Smooth White Radiant Red | - <i>returnable</i> GGOLD BBLUE* | Gleaming Gold Brilliant Blue | GGRAY | Glossy Gray | BBLACK | Bold Black |
| Stainless Steel | – Non-standar SS | d colors are noi Stainless Steel | n-returnable | ; – | | | | |
| Extended Elect | rical Leads (mu | st specify Lead | Length) – | | | | | |
| LEADS10 | 6'-10' | | | | | | | |
| LEADS15 | 11'-15' | | | | | | | |
| LEADS20 | 16'-20' | | | | | | | |
| ITL-10, -12 | Non-Adjustab | le Tubular Stands | (specify 10" | or 12" clearance) | | | | |
| ITL-14, -16 | Non-Adjustab | le Tubular Stands | (specify 14" | or 16" clearance) | | | | |
| ITL-PAINT | Designer Colo | r or Gloss Finish t | or Non-Adjus | stable Tubular Stand | ls – Non-sta | ndard colors are no | n-returnable - | - |
| Control Box Be | zel – Desianer | Colors – Non-st | andard colo | rs are non-return | able – | | | |
| | RED BLACK | Warm Red Black | GRAY WHITE | Gray Granite White Granite | NAVY GREEN | Navy Blue Hunter Green | COPPER | Antique Coppe |



Glo-Ray[®] Narrow Infrared Strip Heaters

Hatco Glo-Ray® Narrow Infrared Strip Heaters keep all hot foods at optimum serving temperatures longer, while the slim design fits ideally in buffet areas. Even the most delicate dishes hold that "just-prepared" look. The entire holding surface is heated evenly with no "cold" spots.

Toggle Switch: Max. 15 Amps Infinite Switch: Max. 12.2 Amps

- Slim design that's 2" high and 4" deep
- Available in widths from 18"-72"
- Pre-focused heat pattern maintains serving temperatures longer without continuing to cook the food
- Optional Remote Control Enclosure available in *Designer* colors



| NARROW STRI | P HEATERS | | | |
|---------------|-----------|--------------------------------|-------|--------------|
| Model* | Width | Voltage Single Phase | Watts | Ship Weight |
| MOUCI | wiutii | Sillyle Fliase | walls | Silip Weight |
| Standard Watt | | | | |
| GRN-18 | 18" | 120, 208, 240 | 250 | 6 lbs. |
| GRN-24 | 24" | 120, 208, 240 | 350 | 7 lbs. |
| GRN-30 | 30" | 120, 208, 240 | 450 | 8 lbs. |
| GRN-36 | 36" | 120, 208, 240 | 575 | 9 lbs. |
| GRN-42 | 42" | 120, 208, 240 | 675 | 10 lbs. |
| GRN-48 | 48" | 120, 208, 240 | 800 | 11 lbs. |
| GRN-54 | 54" | 120, 208, 240 | 925 | 13 lbs. |
| GRN-60 | 60" | 120, 208, 240 | 1050 | 14 lbs. |
| GRN-66 | 66" | 120, 208, 240 | 1160 | 16 lbs. |
| GRN-72 | 72" | 120, 208, 240 | 1275 | 17 lbs. |
| High Watt | | , , | | |
| GRNH-18 | 18" | 120, 208, 240 | 350 | 6 lbs. |
| GRNH-24 | 24" | 120, 208, 240 | 500 | 7 lbs. |
| GRNH-30 | 30" | 120, 208, 240 | 660 | 8 lbs. |
| GRNH-36 | 36" | 120, 208, 240 | 800 | 9 lbs. |
| GRNH-42 | 42" | 120, 208, 240 | 950 | 10 lbs. |
| GRNH-48 | 48" | 120, 208, 240 | 1100 | 11 lbs. |
| GRNH-54 | 54" | 120, 208, 240 | 1250 | 13 lbs. |
| GRNH-60 | 60" | 120, 208, 240 | 1400 | 14 lbs. |
| GRNH-66‡ | 66" | 120, 208, 240 | 1560 | 16 lbs. |
| GRNH-72‡ | 72" | 120, 208, 240 | 1725 | 17 lbs. |
| Gillill 72 | 1 4 | 120, 200, 240 | 1120 | 17 100. |

- $^{\star}\,$ Does not include Remote Control Box (RMB), see pages 34 and 35.
- [‡] Units not available with infinite switch in 120V. RMB2-1R or RMB2-2R series Remote Control Box required.

All Narrow Infrared Strip Heater Models Feature:

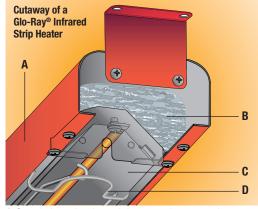
Toggle Switch (max. 15 Amps) with Indicator Light Location: Chef's left side (unless otherwise specified).

Designer Colored Angle Brackets: To match unit color and provide 1½" clearance between Strip Heater and overshelf – Non-standard colors are non-returnable –

Leads: 6" leads – server's right. Dimensions: 18"-72"W x 4"D x 2"H.

OPTIONS - PAGE 20

RECOMMENDED MOUNTING HEIGHTS – PAGE 32



- A Sturdy housing in stainless steel or one of seven (7) Designer colors
- **B** Heavy-duty insulation minimizes heat loss
- C Aluminized reflector retains full heat intensity and directs more heat towards edges of holding surface
- **D** Protective wire guard supports heating element without affecting heat distribution

ONE (1) YEAR ON-SITE PARTS AND LABOR WARRANTY, PLUS ONE (1) ADDITIONAL YEAR PARTS-ONLY WARRANTY ON ALL GLO-RAY® METAL-SHEATHED HEATING ELEMENTS.



Glo-Ray® Narrow Max Watt Infrared Strip Heaters

Glo-Ray® Narrow Max Watt Infrared Strip Heaters keep all hot foods at optimum serving temperatures longer, while the slim design fits ideally in buffet areas. The entire holding surface is heated evenly with no "cold" spots.

- Slim design that's 2" high and 4" deep
- Available in widths from 18"-72"
- Pre-focused heat pattern maintains serving temperatures longer without continuing to cook the food
- Available in stainless steel only



NARROW MAX WATT INFRARED STRIP HEATERS

| | | Voltage | | |
|------------------------|-------|---------------|-------|-------------|
| Model* | Width | Single Phase | Watts | Ship Weight |
| GRNM-18 | 18" | 120, 208, 240 | 450 | 6 lbs. |
| GRNM-24 | 24" | 120, 208, 240 | 650 | 7 lbs. |
| GRNM-30 | 30" | 120, 208, 240 | 825 | 8 lbs. |
| GRNM-36 | 36" | 120, 208, 240 | 1000 | 9 lbs. |
| GRNM-42 | 42" | 120, 208, 240 | 1175 | 10 lbs. |
| GRNM-48 | 48" | 120, 208, 240 | 1300 | 11 lbs. |
| GRNM-54 [‡] | 54" | 120, 208, 240 | 1500 | 13 lbs. |
| GRNM-60 [‡] | 60" | 120, 208, 240 | 1700 | 14 lbs. |
| GRNM-66 ^{‡ ×} | 66" | 120, 208, 240 | 1875 | 16 lbs. |
| GRNM-72 ^{‡ ×} | 72" | 120, 208, 240 | 2075 | 17 lbs. |

- * Does not include Remote Control Box (RMB), see pages 34 and 35.
- [‡] Units not available with infinite switch in 120V. RMB2-1R or RMB2-2R series Remote Control Box required.
- * RMB2-1R or RMB2-2R series Remote Control Box required.

All Narrow Max Watt Infrared Strip Heater Models Feature: Angle Brackets: Provides 1½" clearance between Strip Heater and overshelf.

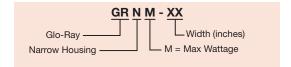
Leads: 6" leads - server's right. Dimensions: 18"-72"W x 4"D x 2"H.

RECOMMENDED MOUNTING HEIGHTS – PAGE 32

| Designer Colors | s – GRN and GRNH models only – Non-standard colors are non-returnable – Black Standard – |
|-----------------|--|
| ŭ | RED Warm Red GRAY Gray Granite NAVY Navy Blue COPPER Antique Copper |
| | BLACK Black WHITE White Granite GREEN Hunter Green |
| Stainless Steel | - Standard for GRNM models - Non-standard colors are non-returnable - |
| | SS Stainless Steel |
| Extended Elect | rical Leads (must specify Lead Length) – |
| LEADS5 | 1'-5' |
| LEADS10 | 6'-10' |
| LEADS15 | 11'-15' |
| LEADS20 | 16'-20' |
| NO CONTROL | No Control included – requires selection of RMB2 Control (see page 34) |
| RMB | Remote Box (available in Designer Colors or Gloss Finishes) – Non-standard colors are non-returnable – required for GRNM models (not available |
| | with built-in Controls) |
| TABS | Stainless Steel Hanger Tabs in lieu of Angle Brackets |
| CAP | Attached 6' Cord & Plug Set on models up to 72" wide. Requires standard Chain Mount Kit (two [2] S Hooks with two [2] 6" Lengths of Chain) and Hange |
| | Tabs (max. 1800 Watt) – GRN and GRNH (120V) models only |
| CHAIN-HOOK | Two (2) S Hooks with two (2) 6" Lengths of Chain |
| NTL-10, -12 | Non-Adjustable Tubular Stands (specify 10" or 12" clearance and power location) |
| NTL-14, -16 | Non-Adjustable Tubular Stands (specify 14" or 16" clearance and power location) |
| NTL-PAINT | Designer Color for Non-Adjustable Tubular Stands — Non-standard colors are non-returnable — GRN and GRNH models only |

ONE (1) YEAR ON-SITE PARTS AND LABOR WARRANTY, PLUS ONE (1) ADDITIONAL YEAR PARTS-ONLY WARRANTY ON ALL GLO-RAY® METAL-SHEATHED HEATING ELEMENTS.

20





Glo-Ray[®] High Watt Infra-Black[®] Strip Heaters

For foodwarming at a close range to food product, the Glo-Ray® Infra-Black® heat technology is ideal, emitting a solid panel of uniform heat. Sturdy continuous single or dual extruded aluminum housings assure quality, durability and a variety of widths, depths, mounting arrangements and colors will fit your operation.

Toggle Switch: Max. 15 Amps **Infinite Switch:** Max. 12.2 Amps

- Provides ideal amount of heat for limited space operations, mounted 4" to 10" above target surface for singles and 8" to 14" for duals
- Metal-sheathed heating elements guaranteed against burnout and breakage for two (2) years
- Infra-Black emitter provides even heat distribution – eliminating hot spots
- Sturdy aluminum housings that do not sag, from 18" to 72" in 6" increments
- Heavy-duty insulation keeps the exterior housing cool
- Optional wire guard available to protect user from incidental contact with heated surface
- Standard 3" or optional 6" spacer available on dual models, with or without lights



GRAIH-36 with optional TCBI control box and wire guard

ALUMINUM STRIP HEATERS - HIGH WATT INFRA-BLACK®

| | | Voltage | | |
|--------------------|-------|---------------|-------|--------------|
| Model [©] | Width | Single Phase | Watts | Ship Weight® |
| GRAIH-18 | 18" | 120, 208, 240 | 350 | 6 lbs. |
| GRAIH-24 | 24" | 120, 208, 240 | 500 | 11 lbs. |
| GRAIH-30 | 30" | 120, 208, 240 | 660 | 13 lbs. |
| GRAIH-36 | 36" | 120, 208, 240 | 800 | 15 lbs. |
| GRAIH-42 | 42" | 120, 208, 240 | 950 | 17 lbs. |
| GRAIH-48 | 48" | 120, 208, 240 | 1100 | 21 lbs. |
| GRAIH-54 | 54" | 120, 208, 240 | 1250 | 24 lbs. |
| GRAIH-60 | 60" | 120, 208, 240 | 1400 | 27 lbs. |
| GRAIH-66* | 66" | 120, 208, 240 | 1560 | 30 lbs. |
| GRAIH-72* | 72" | 120, 208, 240 | 1725 | 33 lbs. |

ALUMINUM STRIP HEATERS - HIGH WATT INFRA-BLACK® WITH LIGHTS

| | No. of | | Voltage | | |
|--------------------|--------|-------|-----------------------|-------|--------------|
| Model [©] | Bulbs | Width | Single Phase | Watts | Ship Weight* |
| GRAIHL-18 | 2 | 18" | 120, 120/208, 120/240 | 470 | 12 lbs. |
| GRAIHL-24 | 2 | 24" | 120, 120/208, 120/240 | 620 | 15 lbs. |
| GRAIHL-30 | 2 | 30" | 120, 120/208, 120/240 | 780 | 17 lbs. |
| GRAIHL-36 | 3 | 36" | 120, 120/208, 120/240 | 980 | 20 lbs. |
| GRAIHL-42 | 3 | 42" | 120, 120/208, 120/240 | 1130 | 23 lbs. |
| GRAIHL-48 | 4 | 48" | 120, 120/208, 120/240 | 1340 | 26 lbs. |
| GRAIHL-54 | 4 | 54" | 120, 120/208, 120/240 | 1490 | 29 lbs. |
| GRAIHL-60 | 5 | 60" | 120, 120/208, 120/240 | 1700 | 33 lbs. |
| GRAIHL-66* | 5 | 66" | 120, 120/208, 120/240 | 1860 | 34 lbs. |
| GRAIHL-72*A | 6 | 72" | 120, 120/208, 120/240 | 2085 | 36 lbs. |

- Does not include Remote Control Box (RMB) or Thermostatic Control Box with Indicator Lights (TCBI).
 Must choose either RMB (see pages 34 and 35) or TCBI (see OPTIONS on page 23).
- Does not include Remote Control Box (RMB).
- Infinite not available in 120V.
- ^A 120V models available with remote control only.

All High Watt Infra-Black® Strip Heater Models Feature:

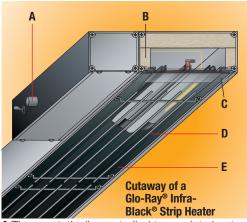
Leads: 3' conduit with leads — server's right. 6" leads when supplied with TCBI — exit side of control box. **Dimensions: GRAIH:** $18"-72"W \times 6"D \times 2\frac{1}{2}"H$.

GRAIHL: 18"-72"W x 9"D x 2½"H.

TCBI Control Enclosure Dimensions (Not Including Switches): 8"W x 3"D x 2½"H.

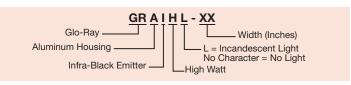
Control Enclosure Location: Chef's left side – light side (unless otherwise specified).

OPTIONS AND ACCESSORIES – PAGE 23 RECOMMENDED MOUNTING HEIGHTS – PAGE 32




- A Thermostatically-controlled to regulate heat and provide consistent temperature. (Optional remote infinite control available)
- **B** Heavy-duty insulation minimizes heat loss
- C Provides ideal amount of heat for limited space operations, effectively holding product
- D Optional wire guard available to protect user from incidental contact with the heated surface
- E Infra-Black emitter provides even heat distribution, eliminating hot spots for close applications

ONE (1) YEAR ON-SITE PARTS AND LABOR WARRANTY, PLUS ONE (1) ADDITIONAL YEAR PARTS-ONLY WARRANTY ON ALL GLO-RAY® METAL-SHEATHED HEATING ELEMENTS.



Glo-Ray® High Watt **Dual Infra-Black® Strip Heaters**

Toggle Switch: Max. 15 Amps Infinite Switch: Max. 12.2 Amps





optional Gloss finish Radiant Red

DUAL ALUMINUM STRIP HEATERS - HIGH WATT INFRA-BLACK

| | | Voltage | | |
|---------------------------------------|-------|---------------|-------|--------------|
| Model [©] | Width | Single Phase | Watts | Ship Weight® |
| GRAIH-18D | 18" | 120, 208, 240 | 700 | 13 lbs. |
| GRAIH-24D | 24" | 120, 208, 240 | 1000 | 19 lbs. |
| GRAIH-30D | 30" | 120, 208, 240 | 1320 | 21 lbs. |
| GRAIH-36D | 36" | 120, 208, 240 | 1600 | 24 lbs. |
| GRAIH-42D [△] | 42" | 120, 208, 240 | 1900 | 27 lbs. |
| GRAIH-48D ^A | 48" | 120, 208, 240 | 2200 | 32 lbs. |
| GRAIH-54D ^A | 54" | 120, 208, 240 | 2500 | 35 lbs. |
| GRAIH-60D [△] | 60" | 120, 208, 240 | 2800 | 39 lbs. |
| GRAIH-66D [♦] [△] | 66" | 120, 208, 240 | 3120 | 42 lbs. |
| GRAIH-72D [◆] [△] * | 72" | 120, 208, 240 | 3450 | 46 lbs. |

DUAL ALUMINUM STRIP HEATERS - HIGH WATT INFRA-BLACK WITH LIGHTS

| | No. of | | Voltage | | |
|-------------------------|--------|-------|-----------------------|-------|--------------|
| Model | Bulbs | Width | Single Phase | Watts | Ship Weight® |
| GRAIHL-18D | 2 | 18" | 120, 120/208, 120/240 | 820 | 18 lbs. |
| GRAIHL-24D | 2 | 24" | 120, 120/208, 120/240 | 1120 | 21 lbs. |
| GRAIHL-30D | 2 | 30" | 120, 120/208, 120/240 | 1440 | 23 lbs. |
| GRAIHL-36D | 3 | 36" | 120, 120/208, 120/240 | 1780 | 27 lbs. |
| GRAIHL-42D [△] | 3 | 42" | 120, 120/208, 120/240 | 2080 | 30 lbs. |
| GRAIHL-48D [△] | 4 | 48" | 120, 120/208, 120/240 | 2440 | 35 lbs. |
| GRAIHL-54D [△] | 4 | 54" | 120, 120/208, 120/240 | 2740 | 38 lbs. |
| GRAIHL-60D [△] | 5 | 60" | 120, 120/208, 120/240 | 3100 | 42 lbs. |
| GRAIHL-66D*A* | 5 | 66" | 120, 120/208, 120/240 | 3420 | 44 lbs. |

- O Does not include Remote Control Box (RMB) or Thermostatic Control Box with Indicator Lights (TCBI). Must choose either RMB (see pages 34 and 35) or TCBI (see OPTIONS on page 23).
- Does not include Remote Control Box (RMB).
- Infinite not available in 120V.
- ^A 120V models available with remote control only.
- * TCBI not available in 208V, 120/208V.

All Dual High Watt Infra-Black Strip Heater Models Feature: Leads: 3' conduit with leads – server's right. 6" leads when supplied with TCBI – exit side of control box.

Dimensions: GRAIH-xxD with 3" Spacer (Standard): 18"-72"W x 15"D x 21/2"H.

GRAIHL-xxD with 3" Spacer (Standard): 18"-66"W x 15"D x 21/2"H.

GRAIH-xxD with 6" Spacer: 18"-72"W x 18"D x 21/2"H.

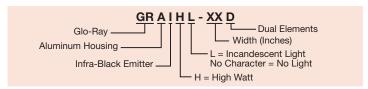
GRAIHL-xxD with 6" Spacer: 18"-66"W x 18"D x 2½"H.

TCBI Control Enclosure Dimensions (Not Including Switches): 8"W x 3"D x 2½"H. Control Enclosure Location: Chef's left side - light side (unless otherwise specified).

OPTIONS AND ACCESSORIES – PAGE 23

RECOMMENDED MOUNTING HEIGHTS – PAGE 32

ONE (1) YEAR ON-SITE PARTS AND LABOR WARRANTY, PLUS ONE (1) ADDITIONAL YEAR PARTS-ONLY WARRANTY ON ALL GLO-RAY® METAL-SHEATHED HEATING ELEMENTS.





GRAIH-72 with optional wire guard (requires Remote Control Enclosure)

OPTIONS (available at time of purchase only) Designer Colors - Non-standard colors are non-returnable - Clear Anodized Standard -COLOR-6, -9 6" Housing for GRAIH models and 9" Housing for GRAIHL models COLOR-15, -18 15" and 18" Housings for GRAIH and GRAIHL Dual models RED Warm Red GRAY Gray Granite NAVY Navy Blue **COPPER** Antique Copper WHITE White Granite **BLACK** Black GREEN Hunter Green Gloss Finishes - Non-standard colors are non-returnable -GLOSS-6, -9 6" Housing for GRAIH models and 9" Housing for GRAIHL models 15" and 18" Housings for GRAIH and GRAIHL Dual models RRED Radiant Red GGRAY Glossy Gray B GLOSS-15, -18 GGRAY Glossy Gray **BBLACK** Bold Black GGOLD Gleaming Gold **BBLUE** Brilliant Blue AIH18WG -AIH72WG Element Wire Guard (Dual models require two sets) Halogen Bulb in lieu of standard Display Light (60 Watt) HAL NO CONTROL No Control included - requires selection of RMB2 Control (see page 34) **RMB** Remote Box (available in *Designer* Colors or Gloss Finishes) – Non-standard colors are non-returnable Thermostatic Control Box with Indicator Lights TCBI Non-Adjustable Tubular Stands -AIH4NTL AIH6NTL AIH8NTL AIH10NTL AIH12NTL-D 12" (Dual models require two [2] pairs) AIH14NTL-D 14" (Dual models require two [2] pairs) NTL-PAINT Designer Color or Gloss Finish for Non-Adjustable Tubular Stands - Non-standard colors are non-returnable -NTL-PAINT-D Designer Color or Gloss Finish for Non-Adjustable Tubular Stands – Non-standard colors are non-returnable – Dual models require two (2) pairs Extended Electrical Leads (must specify Lead Length) -HTLEADS5 6'-10' HTLEADS10 HTLEADS15 11'-15' HTLEADS20 16'-20' ACCESSORIES (available for purchase at any time) **ADJ ANGLE** Adjustable Angle Brackets **ADJ ANGLE7** 7" tall Adjustable Angle Brackets ADJ ANGLE-D Adjustable Angle Brackets for Dual models (Dual models require two [2] pairs) **ADJ ANGLE7-D** 7" tall Adjustable Angle Brackets for Dual models (Dual models require two [2] pairs) CHAIN 1 Chain Suspension (see page 33 for illustration) Chef LED Adjustable Bulbs - GRAIHL models only (120V) - Require pass-through usage only - GRAIHL must be 11" or higher from surface - Contact your local representative or the factory for up-to-date listing of installations and applicable models -CLED-2700-120 Warm Light Warm Light CLED-3000-120 CLED-4000-120 Cool Light

COLORS AND FINISHES - PAGE 36



Glo-Ray[®] *Designer* Infrared Strip Heaters

Hatco Glo-Ray® *Designer* Infrared Strip Heaters safely keep all hot foods at optimum serving temperatures longer. This modern design is ideal for front-of-the-house use. Units are offered in continuous housings, up to 7', are available in *Designer* colors to match most décors and include 14" *Designer* non-adjustable stands.

Toggle Switch: Max. 15 Amps Infinite Switch: Max. 12.2 Amps

- Pre-focused heat maintains safe-serving temperatures longer without continuing to cook the food
- Available in widths from 211/2" to 871/2"
- Available in a variety of models, configurations, colors and accessories to provide unlimited flexibility
- Black corner caps and inset panels standard
- Optional coated shatter-resistant incandescent or halogen lights enhance product displays while safeguarding food from bulb breakage
- Optional sneeze guards
- Additional reflector styles and lower wattage elements available; consult factory for more information





DESIGNER INFRARED ALUMINUM STRIP HEATERS

| | Voltage | | | | | | | | |
|-----------------------|---------|---------------|-------|--------------|--|--|--|--|--|
| Model*° | Width | Single Phase | Watts | Ship Weight* | | | | | |
| Standard Watt | | | | | | | | | |
| GR2A-18 | 21½" | 120, 208, 240 | 250 | 28 lbs. | | | | | |
| GR2A-24 | 27½" | 120, 208, 240 | 350 | 32 lbs. | | | | | |
| GR2A-30 | 33½" | 120, 208, 240 | 450 | 35 lbs. | | | | | |
| GR2A-36 | 39½" | 120, 208, 240 | 575 | 37 lbs. | | | | | |
| GR2A-42 | 45½" | 120, 208, 240 | 675 | 53 lbs. | | | | | |
| GR2A-48 | 51½" | 120, 208, 240 | 800 | 64 lbs. | | | | | |
| GR2A-54 | 57½" | 120, 208, 240 | 925 | 74 lbs. | | | | | |
| GR2A-60 | 63½" | 120, 208, 240 | 1050 | 82 lbs. | | | | | |
| GR2A-66 | 69½" | 120, 208, 240 | 1160 | 91 lbs. | | | | | |
| GR2A-72 | 75½" | 120, 208, 240 | 1275 | 100 lbs. | | | | | |
| GR2A-84▼ | 87½" | 120, 208, 240 | 1500 | 120 lbs. | | | | | |
| High Watt | | | | | | | | | |
| GR2AH-18 | 21½" | 120, 208, 240 | 350 | 28 lbs. | | | | | |
| GR2AH-24 | 27½" | 120, 208, 240 | 500 | 32 lbs. | | | | | |
| GR2AH-30 | 33½" | 120, 208, 240 | 660 | 35 lbs. | | | | | |
| GR2AH-36 | 39½" | 120, 208, 240 | 800 | 37 lbs. | | | | | |
| GR2AH-42 | 45½" | 120, 208, 240 | 950 | 53 lbs. | | | | | |
| GR2AH-48 | 51½" | 120, 208, 240 | 1100 | 64 lbs. | | | | | |
| GR2AH-54 | 57½" | 120, 208, 240 | 1250 | 74 lbs. | | | | | |
| GR2AH-60 | 63½" | 120, 208, 240 | 1400 | 82 lbs. | | | | | |
| GR2AH-66♥ | 69½" | 120, 208, 240 | 1560 | 91 lbs. | | | | | |
| GR2AH-72▼ | 75½" | 120, 208, 240 | 1725 | 100 lbs. | | | | | |
| GR2AH-84 [▲] | 87½" | 120, 208, 240 | 2050 | 120 lbs. | | | | | |

- * When no color is specified, color inset panels and corner caps will be Black.
- Open not include Remote Control Box (RMB). Must choose RMB (see pages 34 and 35).
- * Does not include RMB.
- ▼ When using an infinite control with 120V model, additional switch(es) and tandem (end-to-end) elements required.
- ▲ 120V models require additional switches and tandem (end-to-end) elements.

All Designer Infrared Strip Heater Models Feature:

Switch Location: Remote only (see pages 34 and 35). **Leads:** 5' leads through ½" conduit in leg cavity. **Dimensions without Stands:** 21½"-87½"W x 9"D x 3½"H.

OPTIONS AND ACCESSORIES – PAGE 26
RECOMMENDED MOUNTING HEIGHTS – PAGE 32

Glo-Ray

Designer

Aluminum Housing

GR 2 A H - XX

Width (Inches)

H = High Watt

No Character = Standard Watt

ONE (1) YEAR ON-SITE PARTS AND LABOR WARRANTY, PLUS ONE (1) ADDITIONAL YEAR PARTS-ONLY WARRANTY ON ALL GLO-RAY® METAL-SHEATHED HEATING ELEMENTS.

Glo-Ray[®] *Designer*Infrared Strip Heaters with Lights



| DESIGNER ALUMINUM STRIP HEATERS WITH LIGHTS | | | | | | | |
|---|--|--|---|--|--|--|--|
| No. of Bulbs | Width | Voltage Single Phase | Watts | Ship Weight* | | | |
| | | | | | | | |
| 2 | 21½" | 120, 120/208, 120/240 | 370 | 28 lbs. | | | |
| 2 | 27½" | 120, 120/208, 120/240 | 470 | 32 lbs. | | | |
| 2 | 33½" | 120, 120/208, 120/240 | 570 | 35 lbs. | | | |
| 3 | 39½" | 120, 120/208, 120/240 | 755 | 37 lbs. | | | |
| 3 | 451/2" | 120, 120/208, 120/240 | 855 | 53 lbs. | | | |
| 4 | 51½" | 120, 120/208, 120/240 | 1040 | 64 lbs. | | | |
| 4 | 57½" | 120, 120/208, 120/240 | 1165 | 74 lbs. | | | |
| 5 | 63½" | 120, 120/208, 120/240 | 1350 | 83 lbs. | | | |
| 5 | 69½" | 120, 120/208, 120/240 | 1460 | 93 lbs. | | | |
| 6 | | 120, 120/208, 120/240 | 1635 | 101 lbs. | | | |
| 7 | 87½" | 120, 120/208, 120/240 | 1920 | 123 lbs. | | | |
| | | | | | | | |
| 2 | 21½" | 120, 120/208, 120/240 | 470 | 28 lbs. | | | |
| 2 | 27½" | 120, 120/208, 120/240 | 620 | 32 lbs. | | | |
| 2 | 33½" | 120, 120/208, 120/240 | 780 | 35 lbs. | | | |
| 3 | 39½" | 120, 120/208, 120/240 | 980 | 37 lbs. | | | |
| 3 | 45½" | 120, 120/208, 120/240 | 1130 | 53 lbs. | | | |
| 4 | 51½" | 120, 120/208, 120/240 | 1340 | 64 lbs. | | | |
| 4 | 57½" | 120, 120/208, 120/240 | 1490 | 74 lbs. | | | |
| 5 | 63½" | 120, 120/208, 120/240 | 1700 | 83 lbs. | | | |
| 5 | 69½" | 120, 120/208, 120/240 | 1860 | 93 lbs. | | | |
| 6 | 75½" | 120, 120/208, 120/240 | 2085 | 101 lbs. | | | |
| 7 | 87½" | 120, 120/208, 120/240 | 2470 | 123 lbs. | | | |
| | No. of Bulbs 2 2 2 3 3 4 4 5 5 6 7 2 2 2 3 3 4 4 5 6 6 | No. of Bulbs Width 2 21½" 2 27½" 2 33½" 3 39½" 3 45½" 4 51½" 5 63½" 5 69½" 6 75½" 7 87½" 2 21½" 2 27½" 2 33½" 3 39½" 3 39½" 4 51½" 4 57½" 5 63½" 5 69½" 6 75½" 7 87½" | No. of Bulbs Width Single Phase 2 21½" 120, 120/208, 120/240 2 27½" 120, 120/208, 120/240 2 33½" 120, 120/208, 120/240 3 39½" 120, 120/208, 120/240 3 45½" 120, 120/208, 120/240 4 51½" 120, 120/208, 120/240 4 57½" 120, 120/208, 120/240 5 63½" 120, 120/208, 120/240 5 69½" 120, 120/208, 120/240 6 75½" 120, 120/208, 120/240 7 87½" 120, 120/208, 120/240 2 21½" 120, 120/208, 120/240 2 21½" 120, 120/208, 120/240 2 21½" 120, 120/208, 120/240 2 21½" 120, 120/208, 120/240 3 39½" 120, 120/208, 120/240 3 39½" 120, 120/208, 120/240 3 39½" 120, 120/208, 120/240 4 51½" 120, 120/208, 120/240 4 51½" 120, 120/208, 120/240 4 57½" 120, 120/208, 120/240 5 69½" 120, 120/208, 120/240 5 69½" 120, 120/208, 120/240 5 69½" 120, 120/208, 120/240 5 69½" 120, 120/208, 120/240 5 69½" 120, 120/208, 120/240 5 69½" 120, 120/208, 120/240 | No. of Bulbs Width Voltage Single Phase Watts 2 21½" 120, 120/208, 120/240 370 2 27½" 120, 120/208, 120/240 470 2 33½" 120, 120/208, 120/240 570 3 39½" 120, 120/208, 120/240 755 3 45½" 120, 120/208, 120/240 855 4 51½" 120, 120/208, 120/240 1040 4 57½" 120, 120/208, 120/240 1165 5 63½" 120, 120/208, 120/240 1350 5 69½" 120, 120/208, 120/240 1460 6 75½" 120, 120/208, 120/240 1920 2 21½" 120, 120/208, 120/240 1920 2 21½" 120, 120/208, 120/240 470 2 27½" 120, 120/208, 120/240 620 2 33½" 120, 120/208, 120/240 780 3 39½" 120, 120/208, 120/240 980 3 45½" 120, 120/208, 120/240 1340 | | | |

- * When no color is specified, color inset panels and corner caps will be Black.
- Does not include Remote Control Box (RMB). Must choose RMB (see pages 34 and 35).
- * Does not include RMB.
- ▼ When using an infinite control with 120V model, additional switch(es) and tandem (end-to-end) elements required.
- ▲ 120V models require additional switches and tandem (end-to-end) elements.

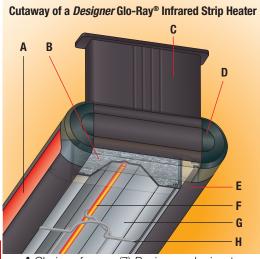
All Designer Infrared Strip Heater Models with Lights Feature:

Switch Location: Remote only (see pages 34 and 35). Leads: 5' leads through ½" conduit in leg cavity.

Dimensions without Stands: $21\frac{1}{2}$ "- $87\frac{1}{2}$ "W x 12"D x $3\frac{1}{2}$ "H.

OPTIONS AND ACCESSORIES – PAGE 26

RECOMMENDED MOUNTING HEIGHTS – PAGE 32



- A Choice of seven (7) *Designer* color inset panels and attractive styling for front-of-thehouse applications
- B Heavy-duty insulation minimizes heat loss
- C Decorative post concealing the power wiring available for counter or overhead mounting
- **D** Accent color corners available in Dark Gray or Black (standard)
- E Sturdy aluminium extrusion construction; available in clear anodized aluminum finish or one of seven (7) Designer colors for housings (shown in optional Designer Black)
- **F** Long life metal-sheathed heating element with two (2) year warranty
- **G** Aluminized reflectors won't discolor, so heat can be reflected and directed to the food product being held
- **H** Protective wire guard supports heating element without affecting heat distribution





GR2AHL-84 with standard *Designer* non-adjustable stands and optional *Designer* color and sneeze guards

| OPTIONS (availa | | | | | | | | | |
|---------------------------------|--------------|---|------------------|----------------------------|-------------|---------------------------|---------------|----------------------|-----------------------------|
| Designer Colors, Alu COLOR-6 | | o dels 21½"-87 g for GR2A and (| | Stands) – Non- | standard | colors are non | n-returnabl | e – Clear Anodize | ed Standard – |
| COLOR-9 | | ng for GR2AL and | | lele | | | | | |
| OOLOII-3 | RED | Warm Red | GRAY | Gray Granite | NAVY | Navy Blue | COPPER | Antique Copper | |
| | BLACK | | WHITE | White Granite | | Hunter Green | 00111 | Artique copper | |
| Designer Inset Pane | l Colors – N | lon-standard | colors are non | | Black Star | ndard – | | | |
| Doorginor moot rune | RED | Warm Red | GRAY | Grav Granite | NAVY | Navv Blue | COPPER | Antique Copper | |
| | BLACK | | WHITE | White Granite | | Hunter Green | 0011211 | / intiquo ooppoi | |
| Designer Corner Ca | | | | | | | | | |
| Doorginor Corner Cu | | Black Corner (| | DKGRAY | | Corner Caps | | | |
| NO CONTROL | | | | of RMB2 Cont | | | | | |
| RMB | | | | RMB not included | | - J , | | | See pages 34 and 35 |
| Designer Remote Co RMB-COLOR | Remote Co | ontrol Housing in | Designer Color | | | | | A 11 | |
| | RED Black | Warm Red | GRAY WHITE | Gray Granite White Granite | NAVY | Navy Blue Hunter Green | COPPER | Antique Copper | |
| 7.5BP1 | | ze Guard – one | | wille Graille | UNLEN | Humer Green | | | |
| 7.5BP2 | . , | ze Guard – two | | | | | | | |
| 14BP1 | | e Guard – one s | | | | | | | |
| 14BP2 | 14" Sneez | e Guard – two s | ides | | | | | | |
| NTL2-10, -12, -16 | Designer C | olor for Non-Adi | ustable Stands t | o match unit colo | r: 10", 12" | or 16" in lieu of | f standard 14 | 4" - Non-standard | colors are non-returnable - |
| NTH2-4 | | | | | | | | rd colors are non-re | |
| HAL | Halogen Bu | ulb in lieu of sta | ndard Display L | ight (60 Watt) | | | | | |
| NO BULB | No Bulb op | tion (GR2AL, G | R2AHL models | s only) | | | | | |
| LIGHTS-ADD'L | Extra Lamp | os – installed (m | ax. two per foot | t less one – one j | per foot is | standard) | | | |
| Extended Electrical | Leads (mus | st specify Lead | l Length) – | | | | | | |
| LEADS5 | 1'-5' | | | | | | | | |
| LEADS10 | 6'-10' | | | | | | | | |
| LEADS15 | 11'-15' | | | | | | | | |
| | | | | | | | | | |

ACCESSORIES (available for purchase at any time)

16'-20'

Chef LED Adjustable Bulbs – GR2AL, GR2AHL models only (120V) – Require pass-through usage only – GR2AHL must be 10" or higher from surface – Contact your local representative or the factory for up-to-date listing of installations and applicable models –

| CLED-2700-120 | Warm Light |
|---------------|------------|
| CLED-3000-120 | Warm Light |
| CLED-4000-120 | Cool Light |
| CLED-4000-120 | Cool Light |

LEADS20

COLORS AND FINISHES – PAGE 36





Glo-Ray[®] *Designer* Dual Infrared Strip Heaters

Glo-Ray® Designer Aluminum Dual Infrared Strip Heaters allow side-by-side mounting of two warmers to provide a deeper holding area, keeping hot food at optimum serving temperatures. These modern front-of-the-house warmers have standard 3" spacers with optional 6" spacers. Units are available in Designer colors to match most décors.

Toggle Switch: Max. 15 Amps Infinite Switch: Max. 12.2 Amps

- Sturdy continuous aluminum housings eliminate sagging
- Pre-focused heat pattern directs heat from a tubular element to bathe the entire holding surface, holding food safely
- Available in widths from 21½" to 87½"
- Variety of models, configurations, colors and accessories provide unlimited flexibility



GR2AH-24D with standard *Designer* non-adjustable stands, and optional sneeze guards and *Designer* color inset panels

- Optional sneeze guards that meet food safety standards can be ordered for display areas and buffet lines
- Optional shatter-resistant incandescent lights available
- Black corner caps and inset panels standard
- Additional reflector styles and lower wattage elements available; consult factory for more information



DESIGNER DUAL INFRARED ALUMINUM STRIP HEATERS

| Model*° | Width | Watts | Ship Weight* |
|---------------|-------|-------|--------------|
| Standard Watt | | | |
| GR2A-18D | 21½" | 500 | 44 lbs. |
| GR2A-24D | 27½" | 700 | 48 lbs. |
| GR2A-30D | 33½" | 900 | 52 lbs. |
| GR2A-36D | 39½" | 1150 | 57 lbs. |
| GR2A-42D | 45½" | 1350 | 66 lbs. |
| GR2A-48D | 51½" | 1600 | 77 lbs. |
| GR2A-54D | 57½" | 1850 | 88 lbs. |
| GR2A-60D | 63½" | 2100 | 97 lbs. |
| GR2A-66D | 69½" | 2320 | 107 lbs. |
| GR2A-72D | 75½" | 2550 | 117 lbs. |
| GR2A-84D■ | 87½" | 3000 | 138 lbs. |
| High Watt | | | |
| GR2AH-18D | 21½" | 700 | 44 lbs. |
| GR2AH-24D | 27½" | 1000 | 48 lbs. |
| GR2AH-30D | 33½" | 1320 | 52 lbs. |
| GR2AH-36D | 39½" | 1600 | 57 lbs. |
| GR2AH-42D | 45½" | 1900 | 66 lbs. |
| GR2AH-48D | 51½" | 2200 | 77 lbs. |
| GR2AH-54D | 57½" | 2500 | 88 lbs. |
| GR2AH-60D | 63½" | 2800 | 97 lbs. |
| GR2AH-66D■ | 69½" | 3120 | 107 lbs. |
| GR2AH-72D | 75½" | 3450 | 117 lbs. |
| GR2AH-84D® | 87½" | 4100 | 138 lbs. |

- * When no color is specified, color inset panels and corner caps will be Black.
- Does not include Remote Control Box (RMB). Must choose RMB (see pages 34 and 35).
- * Does not include RMB.
- 120V models with infinite controls not available.
- * 120V models not available.

All Designer Dual Infrared Strip Heater Models Feature:

Voltage: 120, 208 or 240, single phase only.

Switch Location: Remote only (see pages 34 and 35).

Leads: 5' leads through ½" conduit in leg cavity.

Dimensions: With 3" Spacer (Standard): 21½"-87½"W x 18"D x 3½"H.

With 6" Spacer: 211/2"-871/2"W x 21"D x 31/2"H.

OPTIONS AND ACCESSORIES – PAGE 28 RECOMMENDED MOUNTING HEIGHTS – PAGE 32

ONE (1) YEAR ON-SITE PARTS AND LABOR WARRANTY, PLUS ONE (1) ADDITIONAL YEAR PARTS-ONLY WARRANTY ON ALL GLO-RAY® METAL-SHEATHED HEATING ELEMENTS.

DESIGNER DUAL INFRARED ALUMINUM STRIP HEATERS WITH LIGHTS

No of

| | No. of | | | |
|---------------|--------|--------|-------|--------------|
| Model*° | Bulbs | Width | Watts | Ship Weight* |
| Standard Watt | | | | |
| GR2AL-18D | 2 | 21½" | 620 | 44 lbs. |
| GR2AL-24D | 2 | 27½" | 820 | 48 lbs. |
| GR2AL-30D | 2 | 33½" | 1020 | 53 lbs. |
| GR2AL-36D | 3 | 39½" | 1330 | 58 lbs. |
| GR2AL-42D | 3 | 451/2" | 1530 | 67 lbs. |
| GR2AL-48D | 4 | 51½" | 1840 | 79 lbs. |
| GR2AL-54D | 4 | 57½" | 2090 | 91 lbs. |
| GR2AL-60D | 5 | 63½" | 2400 | 100 lbs. |
| GR2AL-66D | 5 | 69½" | 2620 | 110 lbs. |
| GR2AL-72D | 6 | 75½" | 2910 | 120 lbs. |
| GR2AL-84D■ | 7 | 87½" | 3420 | 141 lbs. |
| High Watt | | | | |
| GR2AHL-18D | 2 | 21½" | 820 | 44 lbs. |
| GR2AHL-24D | 2 | 27½" | 1120 | 48 lbs. |
| GR2AHL-30D | 2 | 33½" | 1440 | 53 lbs. |
| GR2AHL-36D | 3 | 39½" | 1780 | 58 lbs. |
| GR2AHL-42D | 3 | 45½" | 2080 | 67 lbs. |
| GR2AHL-48D | 4 | 51½" | 2440 | 79 lbs. |
| GR2AHL-54D | 4 | 57½" | 2740 | 91 lbs. |
| GR2AHL-60D | 5 | 63½" | 3100 | 100 lbs. |
| GR2AHL-66D | 5 | 69½" | 3420 | 110 lbs. |
| GR2AHL-72D | 6 | 75½" | 3810 | 120 lbs. |
| GR2AHL-84D® | 7 | 87½" | 4520 | 141 lbs. |
| | | | | |

- * When no color is specified, color inset panels and corner caps will be Black.
- Does not include Remote Control Box (RMB). Must choose RMB (see pages 34 and 35).
- * Does not include RMB.
- 120V models with infinite controls not available.
- * 120V models not available.

All Designer Dual Strip Heater Models with Lights Feature:

Voltage: 120, 120/208 or 120/240, single phase only. Switch Location: Remote only (see pages 34 and 35). Leads: 5' leads through ½" conduit in leg cavity.

Dimensions: With 3" Spacer (Standard): 21½"-87½"W x 18"D x 3½"H. With 6" Spacer: 21½"-87½"W x 21"D x 3½"H.





GR2AHL-30D with standard 3" spacer

OPTIONS (available at time of purchase only)

Designer Colors, Aluminum models 21½"- 87½" (includes Stands) – Non-standard colors are non-returnable – Clear Anodized Standard –

| COLOR-15, -18 | 15" and 18 | " Housings t | for GR2A, GR2AH | , GR2AL and | d GR2AHI | L Dual mod | lels |
|---------------|------------|--------------|-----------------|-------------|----------|------------|------|
| | | | | | | | |

| RED | Warm Red | GRAY | Gray Granite | NAVY | Navy Blue | COPPER | Antique Copper | |
|---|----------|-------|---------------|-------|--------------|--------|---------------------------------------|--|
| BLACK | Black | WHITE | White Granite | GREEN | Hunter Green | | | |
| Designer Inset Panel Colors – Non-standard colors are non-returnable – Black Standard – | | | | | | | | |
| RED | Warm Red | GRAY | Gray Granite | NAVY | Navy Blue | COPPER | Antique Copper | |
| BLACK | Black | WHITE | White Granite | GREEN | Hunter Green | | · · · · · · · · · · · · · · · · · · · | |
| Designer Corner Cone. Man standard colors are non returnable. Plack Standard | | | | | | | | |

Designer Corner Caps – Non-standard colors are non-returnable – Black Standard – BLACK Black Corner Caps DKGRAY Dark Gray Corner Caps

 NO CONTROLS
 No Control included – requires selection of RMB2 Control (see page 34)

 RMB
 Must choose Remote Control Enclosure (RMB not included)
 See pages 34 and 35

Navy Blue

GREEN Hunter Green

COPPER Antique Copper

Designer Remote Control Enclosures – Non-standard colors are non-returnable – RMB-COLOR Remote Control Housing in Designer Color

| | KED | wann neu | UNAT | Gray Granite |
|--------|--------------|---------------|--------|---------------|
| | BLACK | Black | WHITE | White Granite |
| 7.5BP1 | 71/2" Sneeze | e Guard – one | side | |
| 7.5BP2 | 71/2" Sneeze | e Guard – two | sides | |
| 14BP1 | 14" Sneeze | Guard - one | side | |
| 44000 | 4 411 0 | O | tale a | |

14" Sneeze Guard – two sides

NTL2-10, -12, -16 Designer Color for Non-Adjustable Stands to match unit color: 10", 12" or 16" in lieu of standard 14" – Non-standard colors are non-returnable –

NTH2-10, -12, -16 Designer Color for Non-Adjustable Standard Infliction: 10, 12 of 16 Inflied of standard 14 - Non-standard Colors are non-returnable

4" Designer Color Overhead Mounts in lieu of standard 14" Stands - Non-standard colors are non-returnable

Helegap Public in lieu of standard Display Liebt (60 Meth)

HAL Halogen Bulb in lieu of standard Display Light (60 Watt)

NO BULB No Bulb option (GR2AL-xxD, GR2AHL-xxD models only)

LIGHTS-ADD'L Extra Lamps – installed (max. two per foot less one – one per foot is standard) **Extended Electrical Leads (must specify Lead Length)** –

| LEADS5 | 1'-5' |
|----------|---------|
| LEADS10 | 6'-10' |
| LEADS15 | 11'-15' |
| I FADS20 | 16'-20' |

ACCESSORIES (available for purchase at any time)

Chef LED Adjustable Bulbs — GR2AL-xxD, GR2AHL-xxD models only (120V) — Require pass-through usage only — GR2AL-xxD models must be 15" or higher from surface (GR2AHL-xxD models must be 18" or higher from surface) — Contact your local representative or the factory for up-to-date listing of installations and applicable models —

 CLED-2700-120
 Warm Light

 CLED-3000-120
 Warm Light

 CLED-4000-120
 Cool Light

COLORS AND FINISHES - PAGE 36





Ultra-Glo[®] Ceramic Infrared Strip Heaters

Hatco Ultra-Glo® Ceramic Strip
Heaters provide the ultimate holding
power. Increased heights improve
working clearances and the heat
zone blankets the entire holding
area. All models include adjustable
angle brackets for mounting.
Available with or without lights, with
attached or Remote Control Box
Enclosure (recommended).



- Pre-focused pyramidal heat pattern concentrates the heat at the edges where heat loss is greatest
- Increased height that the ceramic heat source affords improves operational working clearances, giving the chef and server an improved ergonomic environment in which to work
- Adaptable to many locations and configurations, including back- or front-of-the-house use, open kitchen concepts or buffet lines
- Available in widths from 18" to 72" in 6" increments
- Optional coated shatter-resistant incandescent or halogen bulbs enhance product display while safeguarding food from bulb breakage



- A Sturdy aluminum housings that do not sag
- **B** Adjustable standard mounting bracket (allows three [3] different mounting heights and allows for conduit connection to end of the unit)
- C Heavy-duty insulation surrounds heating element to keep exterior housing cooler and minimize heat loss
- **D** Dual aluminized steel reflector keeps housing cooler, focuses more heat towards the food
- E Shape of element focuses heat on the food
- **F** Protective wire guards under heating element

| ALUMINUM CERAMIC STRIP HEATERS | | | | | |
|--------------------------------|-------|-------|--|--|--|
| Model | Width | Watts | | | |

| Model | Width | Watts | Ship Weight* |
|---------------------|-------|------------------|--------------|
| Standard Watt | | | |
| UGA-18 | 18" | 500, 490, 500 | 9 lbs. |
| UGA-24 | 24" | 650, 675, 650 | 10 lbs. |
| UGA-30 | 30" | 900, 840, 900 | 11 lbs. |
| UGA-36 | 36" | 1000, 980, 1000 | 12 lbs. |
| UGA-42 | 42" | 1200, 1120, 1200 | 13 lbs. |
| UGA-48 | 48" | 1500, 1470, 1500 | 14 lbs. |
| UGA-54® | 54" | 1470, 1500 | 16 lbs. |
| UGA-60® | 60" | 1960, 2000 | 17 lbs. |
| UGA-66® | 66" | 1960, 2000 | 19 lbs. |
| UGA-72 [®] | 72" | 1960, 2000 | 20 lbs. |
| High Watt | | | |
| UGAH-18 | 18" | 650, 675, 650 | 9 lbs. |
| UGAH-24 | 24" | 750, 750, 750 | 10 lbs. |
| UGAH-30 | 30" | 1125, 1125, 1125 | 11 lbs. |
| UGAH-36 | 36" | 1300, 1350, 1300 | 12 lbs. |
| UGAH-42 | 42" | 1500, 1500, 1500 | 13 lbs. |
| UGAH-48® | 48" | 2025, 1950 | 14 lbs. |
| UGAH-54® | 54" | 2250, 2250 | 16 lbs. |
| UGAH-60® | 60" | 2700, 2600 | 17 lbs. |
| UGAH-66® | 66" | 2700, 2600 | 19 lbs. |
| UGAH-72® | 72" | 3000, 3000 | 20 lbs. |

^{*} Does not include Remote Control Enclosure.

All Ceramic Infrared Strip Heater Models Feature:

Voltage: 120, 208 or 240, single phase.

Models Shipped With: Angle brackets and leads (3' conduit whip). Dimensions With Attached Control Box, Toggle and Indicator Light: 18"-72"W x 97/8"D x 21/2"H.

Dimensions With Remote Control Enclosure, Toggle and Indicator Light: $18"-72"W \times 6"D \times 2!/2"H$.

OPTIONS AND REMOTE BOXES – PAGE 31
RECOMMENDED MOUNTING HEIGHTS – PAGE 32

ALL CERAMIC HEATING ELEMENTS WARRANTED AGAINST BURNOUT FOR ONE (1) YEAR.

ALUMINUM CERAMIC STRIP HEATERS WITH LIGHTS

| | No. of | | | |
|---------------|--------|-------|------------------|--------------|
| Model | Bulbs | Width | Watts | Ship Weight* |
| Standard Watt | | | | |
| UGAL-18 | 1 | 18" | 560, 550, 560 | 12 lbs. |
| UGAL-24 | 2 | 24" | 770, 795, 770 | 13 lbs. |
| UGAL-30 | 2 | 30" | 1020, 960, 1020 | 15 lbs. |
| UGAL-36 | 3 | 36" | 1180, 1160, 1180 | 17 lbs. |
| UGAL-42 | 3 | 42" | 1380, 1300, 1380 | 18 lbs. |
| UGAL-48 | 4 | 48" | 1740, 1710, 1740 | 20 lbs. |
| UGAL-54® | 4 | 54" | 1710, 1740 | 22 lbs. |
| UGAL-60® | 5 | 60" | 2260, 2300 | 23 lbs. |
| UGAL-66® | 5 | 66" | 2260, 2300 | 25 lbs. |
| UGAL-72® | 6 | 72" | 2320, 2360 | 27 lbs. |
| High Watt | | | | |
| UGAHL-18 | 1 | 18" | 710, 735, 710 | 12 lbs. |
| UGAHL-24 | 2 | 24" | 870, 870, 870 | 13 lbs. |
| UGAHL-30 | 2 | 30" | 1245, 1245, 1245 | 15 lbs. |
| UGAHL-36 | 3 | 36" | 1480, 1530, 1480 | 17 lbs. |
| UGAHL-42 | 3 | 42" | 1680, 1680, 1680 | 18 lbs. |
| UGAHL-48® | 4 | 48" | 2265, 2190 | 20 lbs. |
| UGAHL-54® | 4 | 54" | 2490, 2490 | 22 lbs. |
| UGAHL-60® | 5 | 60" | 3000, 2900 | 23 lbs. |
| UGAHL-66® | 5 | 66" | 3000, 2900 | 25 lbs. |
| UGAHL-72® | 6 | 72" | 3360, 3360 | 27 lbs. |

^{*} Does not include Remote Control Enclosure.

All Ceramic Infrared Strip Heater Models with Lights Feature:

Voltage: 120, 120/208 or 120/240, single phase.

Models Shipped With: Angle brackets and leads (3' conduit whip). Dimensions With Attached Control Box, Toggle and Indicator Light: $18"-72"W \times 9\%"D \times 21\%"H$.

Dimensions With Remote Control Enclosure, Toggle and Indicator Light: $18"-72"W \times 6"D \times 2!/2"H$.



29

^{* 120}V models not available.

^{* 120}V models not available.

Ultra-Glo® Ceramic Dual Infrared Strip Heaters

Hatco Ultra-Glo® Ceramic Strip Heaters provide the ultimate holding power. Increased height improves working clearances and the heat zone blankets the entire holding area. All models include adjustable angle brackets for mounting. Dual-mounted Strip Heaters accommodate wider food holding areas.

- Increased height improves operational working clearances, giving chef and server an improved ergonomic environment in which to work
- Adaptable to any location and configuration, including back- or front-ofthe-house use, open kitchen concepts or buffet lines
- Pre-focused heat pattern provides an increased pyramidal dimension, concentrating heat at the edges where heat loss is the greatest

- Available in widths from 18" to 72"
- Remote Control Enclosure with toggle switch, indicator light and wiring for convenient control placement
- Sturdy extruded aluminum housings eliminate sagging

UGAHL-60D in optional Gloss finish with lights and a standard 3" spacer – Remote Control Enclosure required (not shown)

ALUMINUM DUAL CERAMIC STRIP HEATERS

| | | | 01: 11: 11: |
|---------------|-------|------------------|--------------|
| Model | Width | Watts | Ship Weight* |
| Standard Watt | | | |
| UGA-18D | 18" | 1000, 980, 1000 | 17 lbs. |
| UGA-24D | 24" | 1300, 1350, 1350 | 19 lbs. |
| UGA-30D | 30" | 1500, 1680, 1800 | 21 lbs. |
| UGA-36D® | 36" | 1960, 2000 | 24 lbs. |
| UGA-42D® | 42" | 2240, 2400 | 27 lbs. |
| UGA-48D® | 48" | 2940, 3000 | 30 lbs. |
| UGA-54D® | 54" | 2940, 3000 | 33 lbs. |
| UGA-60D® | 60" | 3920, 4000 | 37 lbs. |
| UGA-66D® | 66" | 3920, 4000 | 40 lbs. |
| UGA-72D® | 72" | 3920, 4000 | 44 lbs. |
| High Watt | | | |
| UGAH-18D | 18" | 1350, 1350, 1300 | 17 lbs. |
| UGAH-24D | 24" | 1500, 1500, 1500 | 19 lbs. |
| UGAH-30D® | 30" | 2250, 2500 | 21 lbs. |
| UGAH-36D® | 36" | 2700, 2600 | 24 lbs. |
| UGAH-42D® | 42" | 3000, 3000 | 27 lbs. |
| UGAH-48D® | 48" | 4050, 3900 | 30 lbs. |
| UGAH-54D® | 54" | 4500, 4500 | 33 lbs. |
| UGAH-60D® | 60" | 5400, 5200 | 37 lbs. |
| UGAH-66D® | 66" | 5400, 5200 | 40 lbs. |
| UGAH-72D® | 72" | 6000, 6000 | 44 lbs. |

- * Does not include Remote Control Enclosure.
- * 120V models not available.

All Ceramic Dual Infrared Strip Heater Models Feature:

Voltage: 120, 208 or 240, single phase.

Models Shipped With: Angle brackets and leads (3' conduit whip).

Dimensions With Attached Control Box, Toggle and Indicator Light:

18"-72" x 18%" x 2½".

Dimensions With Remote Control Enclosure, Toggle and Indicator Light: $18"\text{-}72" \times 15" \times 2\frac{1}{2}".$

OPTIONS AND REMOTE BOXES – PAGE 31
RECOMMENDED MOUNTING HEIGHTS – PAGE 32

ALUMINUM DUAL CERAMIC STRIP HEATERS WITH LIGHTS

| | No. of | | | |
|---------------|--------|-------|------------------|--------------|
| Model | Bulbs | Width | Watts | Ship Weight* |
| Standard Watt | | | | |
| UGAL-18D | 1 | 18" | 1060, 1040, 1060 | 17 lbs. |
| UGAL-24D | 2 | 24" | 1420, 1470, 1420 | 19 lbs. |
| UGAL-30D | 2 | 30" | 1620, 1800, 1920 | 21 lbs. |
| UGAL-36D® | 3 | 36" | 2140, 2180 | 24 lbs. |
| UGAL-42D® | 3 | 42" | 1860,1980 | 27 lbs. |
| UGAL-48D® | 4 | 48" | 3180, 3240 | 30 lbs. |
| UGAL-54D® | 4 | 54" | 3180, 3240 | 33 lbs. |
| UGAL-60D® | 5 | 60" | 4220, 4300 | 37 lbs. |
| UGAL-66D® | 5 | 66" | 4220, 4300 | 40 lbs. |
| UGAL-72D® | 6 | 72" | 4220, 4300 | 44 lbs. |
| High Watt | | | | |
| UGAHL-18D | 1 | 18" | 1360, 1410, 1360 | 17 lbs. |
| UGAHL-24D | 2 | 24" | 1620, 1620, 1620 | 19 lbs. |
| UGAHL-30D® | 2 | 30" | 2370, 2370 | 21 lbs. |
| UGAHL-36D® | 3 | 36" | 2880, 2780 | 24 lbs. |
| UGAHL-42D® | 3 | 42" | 3180, 3180 | 27 lbs. |
| UGAHL-48D® | 4 | 48" | 4290, 4140 | 30 lbs. |
| UGAHL-54D® | 4 | 54" | 4740, 4740 | 33 lbs. |
| UGAHL-60D® | 5 | 60" | 5700, 5500 | 37 lbs. |
| UGAHL-66D® | 5 | 66" | 5700, 5500 | 40 lbs. |
| UGAHL-72D® | 6 | 72" | 6360, 6360 | 44 lbs. |

- * Does not include Remote Control Enclosure.
- 120V models not available.

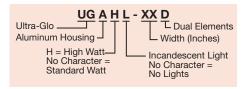
All Ceramic Infrared Strip Heater Models with Lights Feature:

Voltage: 120, 120/208 or 120/240, single phase.

Models Shipped With: Angle brackets and leads (3' conduit whip). Dimensions With Attached Control Box, Toggle and Indicator Light: 18"-72" x 187%" x 21/2".

Dimensions With Remote Control Enclosure, Toggle and Indicator Light: $18"-72" \times 15" \times 2! 2"$.

ALL CERAMIC HEATING ELEMENTS WARRANTED AGAINST BURNOUT FOR ONE (1) YEAR.





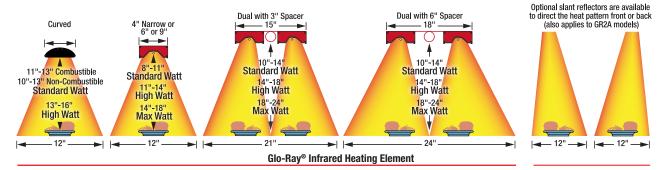


UGAH-36D with standard 3" spacer (Remote Control Enclosure recommended – not shown)

| COLOR-6 | | for Single UGA a | | | | | | |
|------------------------------|--------------|--|------------|-------------------------------|----------------|---------------------------|---------------|--|
| COLOR-9 | | for Single UGAL | | | | | | |
| COLOR-15, -18 | | 8" Housings for Du | | | | | | |
| | RED Black | Warm Red Black | | Gray Granite White Granite | NAVY GREEN | Navy Blue Hunter Green | COPPER | Antique Copper |
| Gloss Finishes, Aluminum m | odels 18"- 7 | 2" – Non-stand | ard colo | rs are non-retu | ırnable – | | | |
| GLOSS-6 | 6" Housing | for Single UGA a | nd UGAH | models | | | | |
| GLOSS-9 | 9" Housing | for Single UGAL | and UGAF | HL models | | | | |
| GLOSS-15, -18 | 15" and 18 | " Housings for Di | ial UGA, l | JGAH, UGAL, UG | AHL models | | | |
| • | RRED | Radiant Red | GGRAY | Glossy Gray | BBLACK | Bold Black | | |
| | GGOLD | Gleaming Gold | BBLUE | Brilliant Blue | | | | |
| Designer Colors for Remote (| | | | | returnable- | _ | | |
| RMB-COLOR | | ntrol Housing in <i>L</i> | | | | | | |
| | RED | Warm Red | | Gray Granite | NAVY | Navy Blue | COPPER | Antique Copper |
| | BLACK | Black | WHITE | White Granite | GREEN | Hunter Green | | |
| Gloss Finishes for Remote Co | | | | | eturnable - | - | | |
| RMB-GLOSS | | ntrol Housing in G | | | | | | |
| | | Radiant Red | | Glossy Gray | BBLACK | Bold Black | | |
| | GGOLD | Gleaming Gold | BBLUE | Brilliant Blue | | | | |
| HAL | | ılb in lieu of stand | | | | | | |
| LIGHTS ADD'L | | | | | | is standard) - r | not availab | le for Dual models |
| UGA-NTL-14, -16 | | able Tubular Stan | | | | | | |
| UGA-NTL-18, -20 | Non-Adjust | able Tubular Stan | ds (specit | fy 18" or 20" cle | arance) | | | |
| JGA-NTL-22 | Non-Adjust | able Tubular Stan | ds for 22 | " clearance | | | | |
| JGA-NTL-18-D, -20-D | Non-Adjust | able Tubular Stan | ds (specif | fy 18" or 20" cle | arance) – D | ual models red | quire two (| (2) pairs |
| UGA-NTL-22-D, -24-D, -26-D | Non-Adjust | able Tubular Stan | ds (specif | fy 22", 24" or 26 | 6" clearance | – Dual model | s require | two (2) pairs |
| NTL-PAINT | Designer C | olor or Gloss Finis | h for Nor | n-Adjustable Tub | ular Stands - | - Non-standard | colors are i | non-returnable – |
| NTL-PAINT-D | Designer C | olor or Gloss Finis | h for Nor | n-Adjustable Tub | ular Stands - | - Non-standard | colors are i | non-returnable – Dual models require tv |
| | (2) pairs | | | | | | | |
| Extended Electrical Leads (n | | Lead Length) – | | | | | | |
| HTLEADS5 | 1'-5' | | | | | | | |
| HTLEADS10 | 6'-10' | | | | | | | |
| HTLEADS15 | 11'-15' | | | | | | | |
| HTLEADS20 | 16'-20' | | | | | | | |
| RMB-UGA | | | | | | | | Designer Colors and Gloss Finishes availab |
| RMB-UGA-INF | | ntrol Enclosure w olors and Gloss F | | | nic Infinite C | ontrol, Relay and | d Indicator L | ight in lieu of attached Control Box – |
| OLORS AND FINISHES - | DACE 26 | | RMB-UG | | | | | |

Strip Heater Recommended Range Above Target* and Spacing Requirements

(based on 24" Strip Heaters, non-flammable surface)



GLO-RAY® INFRARED

Curved Standard Watt (GR5A, GR5AL)

Minimum Combustible Surface: Install minimum of 1" from back wall, 1" from overshelf and 11" above surface. Minimum Non-Combustible Surface: 1" from overshelf and 10" above surface (back of wall: no requirement).

Curved High Watt (GR5AH, GR5AHL)

Non-combustible surroundings only. Install 1" from overshelf and minimum of 13" above a non-combustible countertop surface (back of wall: no requirement).

Singles (GRA, GRAL, GRAH, GRAHL GRN)

Singles Designer (GR2A, GR2AH, GR2AL, GR2AHL)

Combustibles: 131/2" high watt or 10" standard watt below, 1" above and 3" to back wall.

Non-combustibles: 1" above, 10" below for high watt with infinite or indicator lamp and 8" below for high watt

toggle or standard watt. Must be installed in a pass-through area. Units with remote switches may be installed against a non-combustible back wall, flush to an overshelf and 8" to a surface below. Maximum 10" setback from the front of an overshelf. Models with cords must be installed 3" below an overshelf and 11" high watt or 10" standard watt over a surface below.

Duals (GRA-xxD, GRAH-xxD, GRAL-xxD, GRAHL-xxD)

Duals Designer (GR2A-xxD, GR2AH-xxD, GR2AL-xxD, GR2AHL-xxD) May not be installed in combustible surroundings.

Non-combustibles: 1" above, 10" below. Must be installed in a passthrough area. Units with remote switches may be installed 3" from a noncombustible back wall, 8" from surface below and flush to an overshelf. Maximum 10" setback from the front of an overshelf.

Singles Max-Watt (GRAM, GRAML, GRNM)

Do not use in combustible surroundings.

Non-combustibles: 1" above, 12" to surface and 3" from back wall. Cord connected: 3" below an overshelf, 12" from surface below. Max. 10" setback from front of an overshelf.

Duals Max-Watt (GRAM-xxD, GRAML-xxD)

May not be installed in combustible surroundings.

Non-combustibles: Units may be installed 3" from a non-combustible back wall, 1" below an overshelf, 15" to surface below. Maximum 10" setback from the front of an overshelf.

ULTRA-GLO®

Singles and Duals (UGA, UGA-xxD, UGAH, UGAH-xxD, UGAL, UGAL-xxD, UGAHL, UGAHL-xxD)

May not be installed in combustible surroundings.

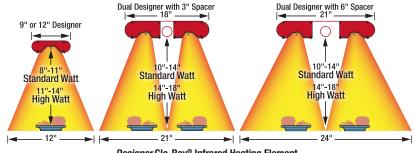
Non-combustibles: 1" above, 17" high watt or 14" standard watt from a surface below and 3" from a back wall.

Dual Mounting Do not mount warmers side by side (dual mounting) with less than a 3" space between units.

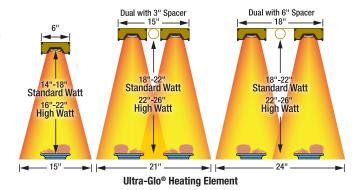
GLO-RAY® INFRA-BLACK®

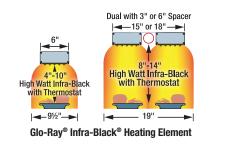
Singles (GRAIH, GRAIHL, GRAIHL-xxD, GRAIH-xxD)

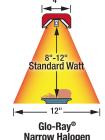
May not be installed in combustible surroundings. Non-combustibles: 1" above and 4" below. Must be installed in a pass-through area. Units with remote switches may be installed 3" from a non-combustible back wall and flush to an overshelf. Maximum 10" setback from the front of an overshelf.



Designer Glo-Ray® Infrared Heating Element







Narrow Halogen

GLO-RAY® NARROW HALOGEN


Singles (GRN4, GRN4L)

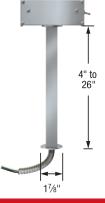
Combustibles: Minimum of 10" above surface and 2" from a back wall. Non-combustibles: 7" above and 2" from a back wall.

* Recommended single unit application without base heat, based on ideal conditions. Based on a 24" Strip Heater. Individual applications may vary, consult factory. Non-flamable surface only.

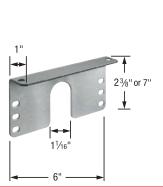


Glo-Ray® Mounting Arrangements











PERMANENT - For hardwired installation

Designer Non-Adjustable **Stands**

(GR2A series ONLY) Sturdy stands conceal all hook-up wiring. Available in Designer colors.

Non-Adjustable **Tubular Stands**

Sturdy stands conceal all hook-up wiring. Available in Designer colors. Duals require two pairs. Specify power location.

Adiustable Tubular Stands

Sturdy tubular stands conceal all hook-up wiring. Duals require two pairs (not available on Max Watt or Ultra-Glo® models). Specify power location.

Angle brackets

Special adjustable angle brackets fit 6" or 9" housings for mounting Glo-Ray® under a shelf. Provides 1"-2" space or 1"-6" space between Glo-Ray and overshelf. Duals require two pairs (standard on Max Watt or Ultra-Glo® models).

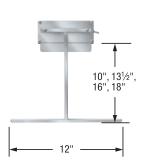
Chain Suspension

Chains attach to tabs provided with warmers and are available in various lengths to suit the location (not available on Max Watt or Ultra-Glo® models).



C-Leg Stands

PORTABLE - For cord and plug installation





T-Leg Stands

Attractive chrome plated legs Provide rigid stability and allow easy relocation of the allow for more pass-through warmer. For models 72" or area below unit. For models less in width (not available 72" or less in width (not on Max Watt or Ultra-Glo® available on Max Watt or Ultra-Glo® models). Requires models). Requires attached cord & plug set. attached cord & plug set.

STATIONARY - For cord & plug set installation

Chain Hook

Chains attach to tabs provided with warmers. 6" chain with S-Hooks for units with cord & plug only.



GR5A. GR5AH. GR5AL. **GR5AHL Mounting ONLY**

Non-Adjustable Tubular **Stands and Angle Brackets**

Sturdy stands conceal all hook-up wiring. Available in Designer colors. Specify power location.

Standard angle brackets for mounting under a shelf. Provides 1" space between Strip Heater and overshelf.

Remote Control Enclosures

- 1. Find the volt and current (Amp) rating for the Strip Heater(s) the RMB2 will be controlling. This is the total current of all circuits on the warmer(s).
- 2. If the current rating is under 20 Amps, then select an RMB2-1R: if the current rating is between 20 and 40 Amps. select the RMB2-2R. The RMB2-2R has two 20 Amp outputs.
- 3. Select the current (Amp) rating of the RMB2 that is just above the total current rating of the warmer(s) it will control. The RMB2 will need to be connected to a branch circuit breaker suitable for its current rating.
- 4. Select the voltage rating for the RMB2 based on the highest voltage rating of the warmer(s). For example, if the warmer(s) is rated 120/208 volts, select a 208 volt RMB2 control.

Choose Remote Box (RMB) can be found on: www.hatcocorp.com

- Easy to specify, install and service
- Compatible with most Strip Heaters (GR, GRA, GRAH, GRAIH, GR2A, GR2AH, GRN and GRNH series)
- Total amperage of light and heat combined cannot exceed max Amp rating of the control box
- Maximum of 8 Amps total allowed on the light circuit
- Multiple Strip Heaters may be connected to one RMB2 if the combined current draw of the warmers is less than the rating of the RMB2. All warmers will be controlled with same set-point



REMOTE CONTROL ENCLOSURES (RMB) Model Voltage Max. Amps One (1) Toggle, one (1) Infinite with Relay, one (1) Indicator RMB2-1R 120, 208, 240 12 Max. Amps 120, 208, 240 16 Max. Amps 120, 208, 240 20 Max. Amps One (1) Toggle, one (1) Infinite, two (2) Relays, one (1) Indicator RMB2-2R 120, 208, 240 24 Max. Amps 120, 208, 240 32 Max. Amps 120, 208, 240 40 Max. Amps RMB3 One (1) Toggle, one (1) Infinite with Relay, one (1) Indicator (Wall Mounted) RMB3-1R 12 Max. Amps 120 120, 208, 240 16 Max. Amps One (1) Toggle, one (1) Infinite with two (2) Relays, one (1) Indicator (Wall Mounted) 120, 208, 240 RMB3-2R 16 Max. Amps 120, 208, 240 24 Max. Amps 120, 208, 240 32 Max. Amps

120, 208, 240

All Remote Control Enclosure Models Feature:

Ship Weight: 6-8 lbs. depending on components. Dimensions: RMB2-1R: 11"W x 41/2"D x 51/2"H. RMB2-2R: 14"W x 41/2"D x 51/2"H. RMB3-1R: 16"W x 611/16 x D x 4 9/16"H. RMB3-2R: 213/16"W x 611/16" x D x 4 9/16"H.

Cutout Dimensions: RMB2-1R: 101/8" W x 43/4" H. **RMB2-2R:** 13 1/8" W x 43/4" H.







35 Max. Amps



Remote Control Enclosures

Hatco Remote Control Enclosures are built in accordance with UL standards for toggle or infinite switches, indicator lights and wiring, ready for installation when purchased with Glo-Ray® Strip Heaters. When Remote Control Enclosures are used, no more than one (1) RMB per Strip Heater and no more than one (1) Strip Heater per RMB.

- Built for toggle or infinite switches, indicator lights and wiring
- One (1) RMB per Strip Heater
- Consult RMB configurator for specific details at www.hatcocorp.com

Toggle Switch: Max. 15 Amps Infinite Switch: Max. 12.2 Amps

Remote Control Enclosures: When used, no more than one (1) RMB per Strip Heater and no more than one (1) Strip Heater per RMB.

RMB-7L with toggle switch and infinite control





RMB-16E with infinite controls, toggle switches and optional Designer color



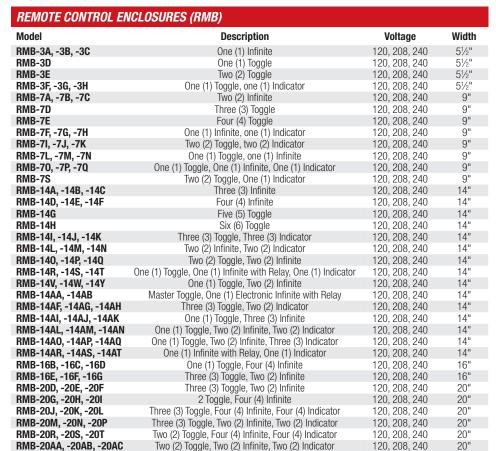


RMB-7D with toggle switches and optional Designer color

Choose Remote Box (RMB) can be found on:

www.hatcocorp.com

under Resource



Four (4) Infinite, Four (4) Indicator

Four (4) Toggle, Four (4) Indicator

All Remote Control Enclosure Models Feature:

Ship Weight: 2-8 lbs. depending on components.

RMB-20AF, -20AG, -20AH

RMB-20AN, -20AO, -20AP

Max. Allowable Amperage per Switch: Toggle: 15.0; Infinite: 12.2.

Dimensions (Not Including Switches): $5\frac{1}{2}$ ", 9", 14", 16" or 20"W x 3"D x $2\frac{1}{2}$ "H.

| Designer Colors | | | | | | | | |
|------------------------|-------------|---------------------------|-------------------|----------------|--------|--------------|--------|---------------|
| RMB-COLOR | Remote Co | ntrol Housing in <i>D</i> | <i>esigner</i> Co | olor | | | | |
| | RED | Warm Red | GRAY | Gray Granite | NAVY | Navy Blue | COPPER | Antique Coppe |
| | BLACK | Black | WHITE | White Granite | GREEN | Hunter Green | | |
| Gloss Finishes - | - Non-stand | ard colors are n | on-retur | nable – | | | | |
| RMB-GLOSS | Remote Co | ntrol Housing in G | oss Finish | | | | | |
| | RRED | Radiant Red | GGRAY | Glossy Gray | BBLACK | Bold Black | | |
| | GGOLD | Gleaming Gold | BBLUE | Brilliant Blue | | | | |

120, 208, 240

120, 208, 240

20"

20"



Paint Chip Sample Colors



Colors are a representation and may not exactly match our colors. Consult factory for possible color matching options on these colors. Non-standard colors are non-returnable.



Scan with web-enabled mobile device to visit www.hatcocorp.com

Hatco Corporation P.O. BOX 340500 | Milwaukee, WI 53234-0500 USA 800-558-0607 | 414-671-6350 www.hatcocorp.com | support@hatcocorp.com