

PROJECT:	
LOCATION:	
ITEM#:	
QUANTITY:	



# DIRECT DRAW BEER DISPENSER REFRIGERATORS

- · Beautiful ergonomic appearance
- · Digital Controller with Temperature Read-out
- · Black corrosion resistant steel exterior, stainless steel interior and stainless steel top
- · Forced air refrigeration system
- Air tubes to refrigerate beer towers
- · Side mount compressor
- · Recessed door handles

- (4) leveling feet included
- Accessory: optional casters upon request
- · All Natural R290 Hydrocarbon Refrigerant
- US Department of Energy Certified
- · Migali® Protection Plan: 1 Year Parts & Labor Warranty, 5 Years Compressor Warranty

MODEL	DOORS	CAPACITY CU/FT	1/2 BARREL KEG CAPACITY*	BEER TOWERS INCLUDED	H/P	AMPS	VOLTAGE	PLUG TYPE	TEMP RANGE	EXTERIOR DIMENSIONS W X D X H*	INSIDE DIMENSIONS W X D X H	PACKAGED DIMENSIONS W X D X H	WEIGHT	PACKAGED WEIGHT
C-DD23-1-HC	1	7	1	(1) single head	1/6+	1.7	115/60/0	Nema 5-15P	+33° F (~) +41° F	23.5" x 30.5" x 35.875"	19.63" x 19" x 31"	27" x 34" x 42"	143 lbs.	187 lbs.
C-DD48-2-HC	2	11.8	2	(1) single head	1/3	6.4	115/60/1	Nema 5-15P	+33° F (~) +41° F	48.75" x 24.4" x 35.875"	36" x 20.13" x 31"	51" x 27" x 39"	325 lbs.	355 lbs.
C-DD60-2-HC	2	15.8	2	(2) single head	1/3	6.4	115/60/1	Nema 5-15P	+33° F (~) +41° F	60.8" x 24.4" x 35.875"	48" x 20.13" x 31"	63" x 27" x 39"	394 lbs.	421 lbs.
C-DD72-3-HC	3	19.6	3	(2) single head	1/3	7.4	115/60/1	Nema 5-15P	+33° F (~) +41° F	72.8" x 24.4" x 35.875"	60" x 20.13" x 31"	75" x 27" x 39"	423 lbs.	456 lbs.

<sup>\*</sup> More combinations of keg types on spec sheet

- · Dual Head Beer Tower (includes beer line and sanky)
- Dual Head beer Tower CO2 gas tank and regulator are not included

NOTE: MIGALI® RESERVES THE RIGHT TO CHANGE SPECIFICATIONS WITHOUT NOTICE







**TOLL FREE:** 800.852.5292 WEB: www.migali.com











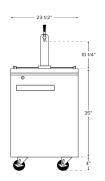




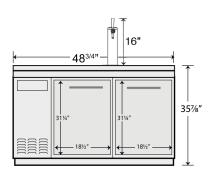
<sup>\*\*</sup> Height does not include draft tower

# **DIMENSIONAL DRAWINGS**

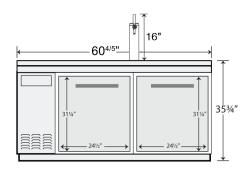
C-DD23-1-HC



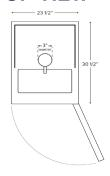
C-DD48-2-HC



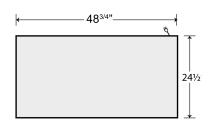
**C-DD60-2-HC** 



C-DD23-1-HC TOP VIEW



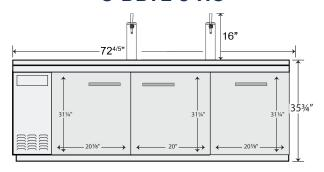
C-DD48-2-HC TOP VIEW



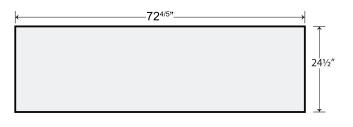
C-DD60-2-HC TOP VIEW

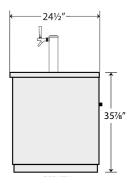
 $60^{4/5}$ "

#### C-DD72-3-HC



#### **C-DD72-3-HC TOP VIEW**






**SIDE VIEW (1,2,3) DOOR MODELS** 








### **INSIDE CAPACITY FOR THE C-DD-23-1-HC**











### **KEG SIZE COLOR KEY**





























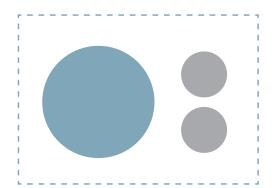



# **INSIDE CAPACITY FOR THE C-DD-48-2-HC**













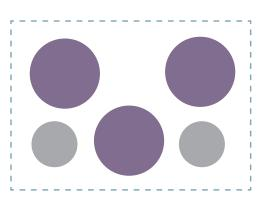


STANDARD HALF KEG



1/4 SLIM KEG

























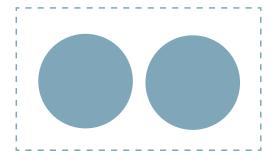





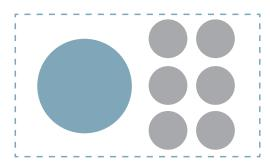


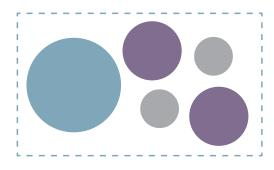
# **INSIDE CAPACITY FOR THE C-DD-60-2-HC**

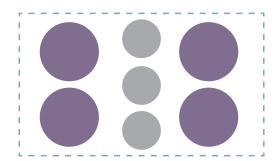


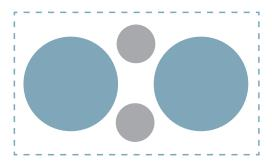






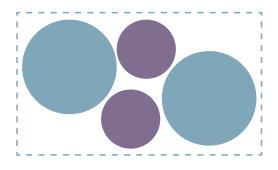






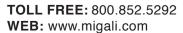
#### **KEG SIZE COLOR KEY**































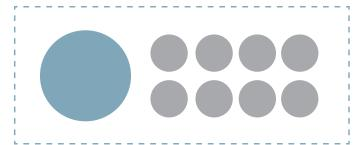
# **INSIDE CAPACITY FOR THE C-DD-72-3-HC**

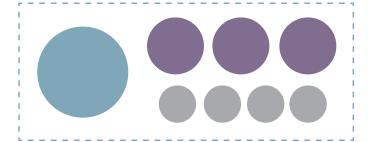


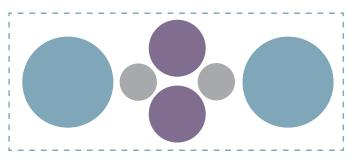












#### **KEG SIZE COLOR KEY**























